

ANNUAL 2015 REPORT 2015 CANTERBURY-BANKSTOWN BULLDOGS



Contents

| 2015 Office Bearers | 4 | Director's Report | 61 |
|---|----|--|----|
| Executive Officials and Life Members Since Foundation | 6 | FINANCIAL REPORT | |
| Agenda for 2016 Annual General Meeting | 9 | Statements of Comprehensive Income | 67 |
| Chairman and Chief Executive Report | 10 | Statements of Financial Position | 68 |
| FOOTBALL DEPARTMENT | | Statements of Changes in Members' Funds | 69 |
| NRL Review | 13 | Statements of Cash Flows | 70 |
| NSW Cup Review | 19 | Notes to the Financial Statements | 71 |
| NYC Review | 23 | Director's Declaration | 90 |
| 2015 Milestones and Debutants | 27 | Independent Audit Report | 91 |
| 2015 Representative Players | 29 | | |
| Current Player Records | 31 | Minutes of the 80th Annual General Meeting | 94 |
| Junior Representative Report | 33 | List of Voting Football Club Members 2015 | 96 |
| Junior League Report | 35 | | |
| ADMINISTRATION | | | |
| Membership Review | 36 | | |
| Sponsorship and Corporate Partnerships | 41 | | |
| Bulldogs in the Community | 43 | | |
| CLUB RECORDS AND STATISTICS | | | |
| First Grade Players Since Foundation | 45 | | |
| Achievements and Proud History | 57 | | |
| Grade Coaches Since 1935 | 58 | | |
| | | | |

2015 Office Bearers

JOINT PATRONS

The Hon. Tony Burke, M.P. The Hon. John Fahey, M.P. Mark Waugh

CHAIRMAN OF THE BOARD

Ray Dib

CHIEF EXECUTIVE

Raelene Castle

DIRECTORS

Arthur Coorey Anthony Elias Andrew Farrar Anter Isaac Peter McMahon Steve Mortimer

EXECUTIVE BOARD

Raelene Castle **Arthur Coorey** Ray Dib **Anthony Elias** Anter Isaac

Delegates to NSWRL Ltd

Arthur Coorev Ray Dib

Auditors

KPMG

Club Solicitor

John Carmody

FULL TIME FOOTBALL STAFF

Asst. NRL Coach

Jim Dymock

Asst. NRL Coach

Kelly Egan

Asst. NSW Cup Coach

Ben Anderson Ken Harris

Asst. NYC Coach

Brad Henderson

Asst. Strength & **Conditioning Coach**

Garry Carden

Asst. Physiotherapist

Adrian Low

Chief Medical Officer

Dr Bassam Moses

Chief Executive CBDJRL

Kevin Shanahan

Development Mgr.

Jim Whitney

Football Operations Asst.

Paul Arraj

GM Football Operations

Alan Thompson

Head Coach

Des Hasler

Head Conditioner

Tony Grimaldi

Head of Mind Management

John Novak

Head Physiotherapist

James Rahme

High Performance Coord.

Liz Marin

NSW Cup Coach

Andrew Patmore

NYC Coach

Scott Murray

Recruitment Mgr.

Noel Cleal

Speed & Power

Clayton Kearney

Strategic Analyst

Mohamed Ali

Strength Coach

Harry Harris

Team Mgr.

Fred Ciraldo

Welfare & Education Mgr.

Steve Pike

ADMINISTRATION

Ambassador

Terry Lamb

Accounts Payable

Helen Papas

Accounts Receivable

Pamela Knight

Chief Financial Officer

Vince Costa

Chief Marketing Officer Terrence Trujillo

Commercial Manager Partnerships

Aaron Warburton

Commercial Partnership Exec.

Kate Hutchinson

Community & **Facilities Manager**

Saree Boutros

Corporate Partnership Exec.

Seamus Hili Todd King (to Oct. '15) Andrew Mortimer **Barry Ward**

Corporate Partnership Mgr.

Matthew Whale

Content Producer

Steve Turner

Customer Service Coord.

Stephanie Hassarati

Digital Media & Marketing

Exec.

Phillip Valentine

EA to CEO & Chairman

Jenna Knight

Events & Game Day Coord.

Katie Field

Finance Mgr.

Alison Lane

GM Community

Favssal Sari (from Aug. '15)

GM Media & Communications

David Spaul

Graphic Designer

Aaron Eastgate

Marketing Administrator Rees Taylor (from Feb. '15)

Marketing & Fan

Engagement Exec. Arna Hunt

Marketing Operations Mgr. Misha Horsnell (from Feb. '15)

Membership

Ryan Benecke

Membership & Customer Service Team Leader

Krystal Dykes

Membership & Ticketing Mgr.

James Peters

Merchandise Coord.

Andrew Wardrop

Merchandise Mgr.

Jake Swarts

Teamstore Mgr.

Robynne Seward (to Sep. '15)

PART TIME STAFF

Accounts Payable/Payroll

Michelle Cura

Administration Asst.

Haley Connell

Administrator Junior League

Annmaree Poole Julie Afchal

Ambassadors Club Committee

Joe Thomas Ken Charlton **Barry Phillis**

Asst. Harold Matthews Coach

Charbel Khoury

Asst. SG Ball Coach

Zaf Masalo

Club Chaplain Ken Clendinning

Club Counsellor Athina Shelston

Club Historian Phil Pellizzeri

Communications Consultant

Polly Yuille

Harold Matthews Coach Frank Tripodina

NRL Asst. Lloyd White

NSW Cup Mgr. Fred Walker

NYC Mgr. **David Pedras**

Psychologist

Rob Brown

SG Ball Coach Shane Sultana

Statistician Clint Crofts

Trainers Michelle Moore Mitchell Raimona Warwick Sainbury **Geoff Sharpe**

Michael Stierli

Website Developer

Eastgate Multimedia



Executive Officials & Life Members Since Foundation

| Year | President | Secretary | Treasurer |
|------|----------------|----------------|----------------|
| 1935 | Mr T. Johns | Mr F. Miller | Mr G. Russell |
| 1936 | Mr T. Johns | Mr F. Miller | Mr G. Russell |
| 1937 | Mr T. Johns | Mr F. Miller | Mr G. Russell |
| 1938 | Mr T. Johns | Mr F. Miller | Mr G. Russell |
| 1939 | Mr T. Johns | Mr A. Brav | Mr G. Russell |
| 1940 | Mr T. Johns | Mr A. Bray | Mr G. Russell |
| 1941 | Mr T. Johns | Mr B. Russell | Mr G. Russell |
| 1942 | Mr T. Johns | Mr B. Russell | Mr G. Russell |
| 1943 | Mr T. Johns | Mr B. Russell | Mr G. Russell |
| 1944 | Mr T. Johns | Mr B. Russell | Mr G. Russell |
| 1945 | Mr T. Johns | Mr B. Russell | Mr G. Russell |
| 1946 | Mr T. Johns | Mr B. Russell | Mr G. Russell |
| 1947 | Mr T. Johns | Mr B. Russell | Mr G. Russell |
| 1948 | Mr T. Johns | Mr B. Russell | Mr G. Russell |
| 1949 | Mr T. Johns | Mr B. Russell | Mr G. Russell |
| 1950 | Mr T. Johns | Mr A. Bray | Mr J. Ford |
| 1951 | Mr T. Johns | Mr A. Bray | Mr J. Ford |
| 1952 | Mr F. Stewart | Mr J. Ford | Mr G. Whitmore |
| 1953 | Mr F. Stewart | Mr J. Ford | Mr G. Whitmore |
| 1954 | Mr F. Stewart | Mr J. Ford | Mr G. Whitmore |
| 1955 | Mr F. Stewart | Mr K. Charlton | Mr G. Whitmore |
| 1956 | Mr F. Stewart | Mr K. Charlton | Mr G. Whitmore |
| 1957 | Mr F. Stewart | Mr K. Charlton | Mr G. Whitmore |
| 1958 | Mr F. Stewart | Mr K. Charlton | Mr G. Whitmore |
| 1959 | Mr F. Stewart | Mr K. Charlton | Mr G. Whitmore |
| 1960 | Mr F. Stewart | Mr R. Ibbitson | Mr F. Dunn |
| 1961 | Mr F. Stewart | Mr R. Ibbitson | Mr F. Dunn |
| 1962 | Mr J. Collins | Mr R. Ibbitson | Mr F. Dunn |
| 1963 | Mr J. Collins | Mr R. Ibbitson | Mr F. Dunn |
| 1964 | Mr J. Collins | Mr R. Ibbitson | Mr F. Dunn |
| 1965 | Mr J. Collins | Mr R. Ibbitson | Mr F. Dunn |
| 1966 | Mr J. Collins | Mr R. Ibbitson | Mr F. Dunn |
| 1967 | Mr E. Burns | Mr R. Ibbitson | Mr F. Dunn |
| 1968 | Mr E. Burns | Mr R. Ibbitson | Mr F. Dunn |
| 1969 | Mr R. Schwebel | Mr R. Ibbitson | Mr F. Dunn |
| 1970 | Mr G. Ferrier | Mr P. Moore | Mr F. Dunn |
| 1971 | Mr G. Ferrier | Mr P. Moore | |
| 1972 | Mr G. Ferrier | Mr P. Moore | |
| 1973 | Mr G. Ferrier | Mr P. Moore | |
| 1974 | Mr G. Ferrier | Mr P. Moore | |
| 1975 | Mr G. Ferrier | Mr P. Moore | |
| 1976 | Mr J. Collins | Mr P. Moore | |
| 1977 | Mr J. Collins | Mr P. Moore | |
| 1978 | Mr J. Collins | Mr P. Moore | |
| 1979 | Mr J. Collins | Mr P. Moore | |
| 1980 | Mr J. Collins | Mr P. Moore | |

| | | _ | |
|------|--------------------|--------------------------|----------------------------|
| Year | President | Secretary | Assistant Secretary |
| 1981 | Mr R. Collins | Mr P. Moore | Mr Garry Hughes |
| 1982 | Mr B. Nelson | Mr P. Moore | Mr Garry Hughes |
| 1983 | Mr B. Nelson | Mr P. Moore | Mr Garry Hughes |
| 1984 | Mr B. Nelson | Mr P. Moore | Mr Garry Hughes |
| 1985 | Mr B. Nelson | Mr P. Moore | Mr Garry Hughes |
| | | Chief Executive | Executive Assistant |
| 1986 | Mr R. Collins | Mr P. Moore | Mr Garry Hughes |
| 1987 | Mr B. Nelson | Mr P. Moore | Mr Garry Hughes |
| 1988 | Mr B. Nelson | Mr P. Moore (OAM) | Mr Garry Hughes |
| 1989 | Mr B. Nelson | Mr P. Moore (OAM) | Mr Garry Hughes |
| 1990 | Mr B. Nelson | Mr P. Moore (OAM) | Mr Garry Hughes |
| 1991 | Mr B. Nelson | Mr P. Moore (OAM) | Mr Garry Hughes |
| | | | General Manager |
| 1992 | Mr B. Nelson | Mr P. Moore (OAM) | Mr Garry Hughes |
| 1993 | Mr B. Nelson | Mr P. Moore (OAM) | Mr Garry Hughes |
| 1994 | Mr B. Nelson | Mr P. Moore (OAM) | Mr Garry Hughes |
| 1995 | Mr B. Nelson | Mr P. Moore (OAM) | Mr Garry Hughes |
| 1000 | IVII D. IVOICOII | 1111 1: 1110010 (071111) | , , |
| | | | Football Manager |
| 1996 | Mr B. Nelson | Mr R. Hagan | Mr Garry Hughes |
| 1997 | Mr B. Nelson | Mr R. Hagan | Mr Garry Hughes |
| 1998 | Mr B. Nelson | Mr R. Hagan | Mr Garry Hughes |
| 1999 | Mr B. Nelson | Mr R. Hagan | Mr Garry Hughes |
| 2000 | Mr B. Nelson | Mr R. Hagan | Mr Garry Hughes |
| 2001 | Mr B. Nelson | Mr R. Hagan | Mr Garry Hughes |
| 2002 | Mr B. Nelson (OAM) | Mr R. Hagan | Mr Garry Hughes |
| | Dr G. Peponis | Mr S. Mortimer (OAM) | |
| 2003 | Dr G. Peponis | Mr S. Mortimer (OAM) | Mr Garry Hughes |
| 2004 | Dr G. Peponis | Mr S. Mortimer (OAM) | Mr Garry Hughes |
| | | Mr M. Noad | Mr B. Clyde |
| 2005 | Dr G. Peponis | Mr M. Noad | Mr B. Clyde |
| 2006 | Dr G. Peponis | Mr M. Noad | Mr B. Clyde |
| 2007 | Dr G. Peponis | Mr M. Noad | Mr B. Clyde |
| 2008 | Dr G. Peponis | Mr T. Greenberg | Mr B. Clyde |
| 2009 | Dr G. Peponis | Mr T. Greenberg | Mr F. Barrett |
| 2010 | Mr R. Dib | Mr T. Greenberg | Mr A. Thompson |
| 2011 | Mr R. Dib | Mr T. Greenberg | Mr A. Thompson |
| 2012 | Mr R. Dib | Mr T. Greenberg | Mr A. Thompson |
| 2013 | Mr R. Dib | Mr T. Greenberg | Mr A. Thompson |
| | | Ms R. Castle | |
| | | | |
| 2014 | Mr R. Dib | Ms R. Castle | Mr A. Thompson |

Life Members

Messrs. C.Brown, M.Clift, B.Nelson (OAM), L.White, N.Thomas, B.Phillis, C.Anderson, S.Cutler, L.Brown, G.Peponis, R.Thompson, P.Cassilles, S.Mortimer (OAM), G.Robinson, P.Mortimer, T.Pickup, S.Folkes, C.Mortimer, R.Nicey, A.Farrar, K.Lotty, T.Lamb (OAM), K.Moore, H.Hazard, L.Britton, S.Gillies, M.Newton, R.Relf, S.Reardon, G.McIntyre, R.Harborne, C.Polla-Mounter, D.Tiller, S.Price, B.Ward, H.El Masri, G.Carden, A.Coorey, P.Charlton, A.Perry, D.Cooper, A.Brideson, L.Johns, P.Langmack, A.Ryan, L.Patten, A.Elias, B.Sherwin

Deceased

Messrs. F.Miller, F.Stewart Snr, T.Johns, B.Russell, H.Culbert, A.Dunn, G.Cairns, J.Elliot, G.Whitmore, A.Bray, G.Russell, R.Kirkaldy, S.Parry CBE, G.Clunas, V.Murray, F.Dunn, R.Gartner, C.Bloom, G.Garland, H.Porter, J.Hartwell, J.Ford, V.Saunders, Bernie Williams, J.Collins, R.Ibbitson, R.Buchanan, F.Sponberg, P.Moore (OAM), A.Nelson, S.Garland (OAM), E.Burns, J.Gartner, B.Smith, K.Stewart, W.Delauney, J.O'Brien, Bob Williams, K.Ingall, R.Baxter, F.Anderson, G.Ferrier, A.Schwebel, K.Charlton, G.Connell, K.Dawes





Agenda for 81st Annual General Meeting

BUSINESS TO BE CONDUCTED

1. MINUTES TO PREVIOUS GENERAL MEETING

To receive and consider the Minutes of the previous Annual General Meeting held on 9 February 2015.

2. FINANCIAL STATEMENTS

To receive and consider the Financial Statements for the 12 months ended 31 October 2015 and the Reports of the Directors and the Auditors for the 12 months ended 31 October 2015.

3. ANNUAL REPORT

To receive and consider the Annual Report for the 12 months ended 31 October 2015.

- (i) Chairman's address
- (ii) Chief Executive's report

4. AUDITORS

KPMG, Chartered Accountants continue in office as the Auditors of the Club in accordance with the Corporations Act.

5. NOMINATIONS FOR LIFE MEMBERSHIP

To consider the recommendation by the Board of Directors that the honour of Life Membership of the Club be bestowed upon Mr Matthew Utai and Mr Brad Morrin.

6. HEAD COACH PRESENTATION

7. GENERAL BUSINESS

To deal with general business.

8. ELECTION OF DIRECTORS

To elect the directors for the ensuing 2 years.

Chairman & Chief Executive Report

We are pleased to report that 2015 was a year of growth and year of reflection for the Canterbury-Bankstown Bulldogs.

2015 was the first year of the new Strategic Plan. The plan sets stretch goals and the organisation made excellent strides delivering to them. The plan requires a commitment to innovation across all areas of the business and on reflection, one year in, strong progress has been made. The business is positioned well to capitalise on the opportunities that will flow from an improved broadcast deal for the NRL from 2018 onwards.

Celebrating our 80th Anniversary provided an opportunity to celebrate all those who fostered the tremendous sense of family, the toughness and the resilience that have been the foundation of the Bulldogs and showcase our many successes over the years.

We are confident that decisions made and strategies implemented over the last few years, will ensure that the Bulldogs remain on track to thrive for at least another 80 years.

Key highlights for the 2015 year include:

- A cumulative television audience of more than 41,700,000 people, the Bulldogs became the most watched NSW based team for the 2014/15 seasons.
- For the fifth time in the past seven years, the Bulldogs finished with the highest average attendance for a Sydney Club
- Membership reached record levels for the first time ever more than 18,000 people are members of the Bulldogs.
- There was more Sponsorship and Commercial Partnership revenue generated than ever before
- The Bulldog Belmore, the most innovative sporting retail and Café experience in Australia, opened in March and fast became a
 hub for Members and fans to gather and talk about their shared passion for the Club and to purchase the latest merchandise
 offerings.
- With 264,000 Facebook followers, 47,000 twitter followers and 65,000 Instagram followers the Bulldogs continued to feature
 as a leader amongst NRL Clubs on social media channels. #proudtobeabulldog was the fourth most used hashtag in Australian
 sport in 2015, beating the likes of #NRL, #AFL and #CWC15
- The Club hosted two sold out games at Belmore Sports Ground, the Bulldogs' spiritual home. With fans watching from trees
 outside the ground, players breaking into the team song on the field and the hill packed with families, a new generation of fans
 now share an appreciation for the tremendous sense of community and belonging that comes with being a part of the Bulldogs
 and Rugby League.
- More than 850 attended the Bulldogs Gala 80th anniversary dinner. It was an outstanding night for the Club as fans, Members, Club legends, players, sponsors and staff gathered to celebrate values that have nurtured so much success over the years. The night culminated with the naming of Eddie Burns, Les Johns, Dr George Peponis, Steve Mortimer and Terry Lamb as inaugural inductees into the Bulldogs Hall of Fame
- Nearly 4000 children were provided with an opportunity to join our Junior Rugby League thanks to the dedication of hundreds of volunteers and parents across the Canterbury Bankstown district
- In 2015 we added Brett Morris who joined his twin brother Josh at the Bulldogs. Sam Perrett re-signed for two years and we signed exciting young fullback Brad Abbey from the Warriors, as well as Will Hopoate from the Eels.
- We also wish Frank Pritchard and Trent Hodkinson all the best for their new challenges and thank them for their contributions to the Bulldogs
- Bulldogs in the Community underwent significant expansion and the Club is now working with Canterbury, Bankstown and
 Liverpool councils to deliver health and wellness, social inclusion and violence prevention programmes to families and youth in
 the area.

Strategic Priorities 2015 - 2017:

- 1. Deliver an innovative football programme that delivers consistent, unmatched on field success and nurtures local talent:
- 2. Leverage 'the Bulldogs effect' to support harmony and social change:
- 3. Set the benchmark for game day and fan experience:
- 4. Maximise the Bulldogs strong brand and the commercialisation of assets:
- 5. Build a resilient organisation to protect and grow the Bulldogs legacy:

| Measuring Success | 2014 Baseline | 2015 |
|--|------------------|---------------|
| The Bulldogs are the most successful sporting club in Australia | | |
| 2 Grand Final wins by 2019 | | 0 |
| Top 4 finish every year in the NRL and NYC (5th) and (9th) | | 0 |
| Top 8 finish every year in the NSW Cup (4th) | | ✓ |
| A local junior is contracted to the top 25 every 2 years | | 0 |
| The Bulldogs High Performance Academy produces 5 NRL players by 2018 | | 0 |
| Every year 22 of the 25 Harold Matthews' squad members are local juniors | | √ (25) |
| Club revenue is \$30m by 2020 | \$25m | \$25.5m |
| \$10m sponsorship revenue by 2018 (\$7 > \$7.5m) | \$7m | \$7.5m |
| Our club brings families and communities together | | |
| 25,000 members by 2018 | 15,000 | 18,000 |
| 55% average members game attendance by 2016 | 30% | 30% |
| 30,000 average crowd attendance per home game by 2018 | 16,000 | 21,000 |
| 80% member retention by 2016 | 50% | 76% |
| 15 Captains of Industry aligned to the Club by 2016 | | 0 |

Acknowledgements

Our sincere thanks to all those who rose to the challenge of any incredibly busy year for the Canterbury Bankstown Bulldogs. Like any good team, our achievements are the result of everyone delivering on their commitments and we are appreciative of your dedication to this Club. We are grateful for the support of our commercial partners: Jaycar, M&J Chickens, EasyForex, Kia, Opal Solar, CCC, Schweppes and Lion. ANZ Stadium is also worthy of special thanks for their partnership approach and constant drive to help us give the fans a better home ground experience.

Thanks to the tremendously passionate 18,000 Members and over 250,000 fans who are with us through thick and thin, 24x7. You are the essence of the Bulldogs.

Thank you to the volunteers, the officials and the schools for the hundreds of hours you give every year to support the current stars and nurture the future stars. To junior players, keep the dream of being an NRL players alive and please make sure you take time to say thanks to all the volunteers and parents that make your games every Saturday and Sunday a possibility.

We extend thanks to the media across all formats who write about the Bulldogs and give our fans the information they are so hungry to read.

The Canterbury Leagues Club continues to be a key partner of the Bulldogs and our thanks go out to Chairman Dr George Peponis, the Board of Directors, and Chief Executive David Brace and all management and staff, for their unwavering support.

We thank Des Hasler and his coaching team for their dedication and continued innovation.

We also extend thanks to all the staff, players and Board Members who go above and beyond the duties of a regular workplace to ensure we live up to our brief of being 'a family club that unites and inspires'.

#proudtobeabulldog

Ray Dib - Chairman

Raelene Castle - Chief Executive



2015 NRL Season Review

After returning to training in mid-November and off the back of a Grand Final loss in 2014, the playing squad returned for pre-season refreshed and hungry to go one better in 2015.

With only a couple of changes to the squad, Coach Des Hasler set about working with his squad and preparing them for the round one clash at the foot of the mountains, against the Penrith Panthers, with new recruits Brett Morris, Michael Lichaa and Curtis Rona representing the club for the first time. A late run brought some respect to the scoreline but ultimately a 24-18 loss was not the result the side were looking for. Round two saw the side find their groove and a victory over the Eels, followed by wins over the Sea-Eagles and Tigers, got the side traveling in the right direction.

Rounds 4-21 can best be described as a period where the side could not find any consistency, two or three victories were followed by the same amount of losses and a late charge to the finals was needed.

Throughout the State of Origin period the club had a number of representatives that hampered the side Hasler could select each week but with those players (Trent Hodkinson, Josh Jackson, David Klemmer, Brett Morris and Josh Morris) unavailable, it gave an opportunity to others with Herman Ese'ese, Danny Fualalo and Shaun Lane all the chance to make their NRL debuts throughout 2016.

With the side settled and the desire to qualify for the finals, the side went on a five-game winning streak from Rounds 22-26 with wins against the Broncos, Titans, Rabbitohs, Knights and Warriors to finish the season proper in fifth position on 32 points, with 14 wins and 10 losses.

Whilst many would say it was an inconsistent year, from the top 23 players at the club, 84 games in total were missed due to representative selection, injury or suspension throughout the season proper.

Week one of the Finals Series saw the side up against rivals St George Illawarra in an Elimination Final. For 60 minutes the Bulldogs looked comfortable but a late finish from the Dragons left scores level at the end of 80 minutes. A Josh Reynolds field goal broke the deadlock in the 84th minute and the Bulldogs lived to fight another day with an 11-10 victory.

Week two saw the side run into a hot Roosters side. The sides went toe-to-toe for 50 minutes but after a controversial try was awarded to Roosters prop Kane Evans, it gave the tri-colours the upper hand and they took the victory and with it the hopes of the Bulldogs, ending the season for the blue and whites.


Congratulations and thanks must go to the players who departed the club at season's end. Damien Cook, Trent Hodkinson, Antonio Kaufusi, Frank Pritchard and Corey Thompson all played different roles at the club but they are part of the Bulldogs family and we thank them for their service.





CANTERBURY-BANKSTOWN BULLDOO

FIRST MATCH: 25 APRIL (ANZAC DAY) 1935 VS FIRST CAPTAIN: JACK MORRISON FIRST COACH: TEDDA C PREMIERSHIPS: 8 - 1938, 1942, 198 MINOR PREMIERSHIPS: 7 - 1938, 19



Back Row: Left to Right

M. Frawley, H. Ese'ese, D. Fualalo, L. Dodd, B. Clar

D. Minute, T. Phillips, L. McGrady

Middle Row: G. Eastwood, M. Makatoa, C. Rona, L. Perrett, P. O'H

A. Kaufusi, J. Loko, M. Morgan, C. Stanley, D. Cook

Front Row: K. Brennan, C. Thompson, T. Hodkinson, J. Reynolds

J. Graham (c), F. Pritchard, J. Morris, T. Lafai, M.

LLDOGS RUGBY LEAGUE CLUB 2015

35 VS NORTH SYDNEY AT NORTH SYDNEY OVAL DDA COURTNEY FIRST TRY SCORER: JACK HARTWELL SNR 2, 1980, 1984, 1985, 1988, 1995, 2004 38, 1942, 1947, 1984, 1993, 1994, 2012





. Clark, T. Tasi, J. McInally, T. Browne, A. Elliott, J. Graham,

P. O'Hanlon, S. Kasiano, S. Lane, D. Klemmer, T. Williams, Cook

vnolds, J. Jackson, S. Perrett, A. Tolman, D. Hasler (Coach), ai, M. Mbye, B. Morris, M. Lichaa

2015 NRL Results

| ROU | ND | OPPONENT | VENUE | | | | RES | ULT | SCORE | CRO | WD |
|----------|-----------|------------------|---------|----------|----------|------|-----|------------|------------|-------------|-----|
| 1 | | PANTHERS | PEPPEF | R STADIL | JM | | LOS | ST | 18-24 | 18,8 | 314 |
| 2 | | EELS | ANZ ST | ADIUM | | | WC | N | 32-12 | 28,8 | 376 |
| 3 | | SEA EAGLES | BR00K | VALE OV | 'AL | | WC | N | 16-12 | 10,4 | 198 |
| 4 | | TIGERS | ANZ ST | ADIUM | | | WC | N | 25-24 | 20, | 121 |
| 5 | | RABBITOHS | ANZ ST | ADIUM | | | LOS | ST | 17-18 | 40, | 523 |
| 6 | KINES . | DRAGONS | ANZ ST | ADIUM | | | LOS | ST | 6-31 | 20,2 | 273 |
| 7 | | SEA EAGLES | ANZ ST | ADIUM | | | WC | N | 28-16 | 13, | 568 |
| 8 | | TIGERS | ANZ ST | ADIUM | | | LOS | ST | 14-38 | 18,5 | 521 |
| 9 | | COWBOYS | 1300SN | MILES S | TADIUM | | LOS | ST | 16-23 | 15,7 | 794 |
| 10 | | ROOSTERS | ANZ ST | ADIUM | | | LOS | ST | 10-24 | 17,0 |)93 |
| 11 | | RAIDERS | GIO STA | ADIUM | | | WC | N | 41-34 | 12,2 | 221 |
| 13 | RIME S | DRAGONS | ANZ ST | ADIUM | | | WC | N | 29-16 | 27,2 | 291 |
| 14 | | TITANS | CBUS S | SUPER S | TADIUM | | LOS | ST | 14-28 | 10,6 | 645 |
| 15 | | PANTHERS | ANZ ST | ADIUM | | | WC | N | 24-12 | 12,4 | 176 |
| 16 | | STORM | BELM0 | RE SPOF | RTS GRO | DUND | WC | N | 20-4 | 16,7 | 764 |
| 18 | | BRONCOS | ANZ ST | ADIUM | | | LOS | ST | 8-16 | 16,2 | 253 |
| 19 | | EELS | ANZ ST | ADIUM | | | WC | N | 28-4 | 17,0 |)82 |
| 20 | | SHARKS | BELM0 | RE SPOF | RTS GR | DUND | LO | ST | 16-18 | 19,0 | 005 |
| 21 | 51 | ROOSTERS | ALLIAN | Z STADII | JM | | LOS | ST | 28-38 | 13, | 589 |
| 22 | 7 | BRONCOS | SUNCO | RP STAD | NUI | | WC | N | 18-16 | 34,0 |)82 |
| 23 | | TITANS | CENTRA | AL COAS | T STAD | IUM | WC | N | 36-14 | 11,0 |)21 |
| 24 | | RABBITOHS | ANZ ST | ADIUM | | | WC | N | 32-18 | 26, | 503 |
| 25 | | KNIGHTS | HUNTE | r Stadii | JM | | WC | N | 20-18 | 23,6 | 604 |
| 26 | | WARRIORS | ANZ ST | ADIUM | | | WC | N | 26-22 | 14,8 | 321 |
| EF | TI DES ST | DRAGONS | ANZ ST | ADIUM | | | WC | N | 11-10 | 33,8 | |
| SF | | R00STERS | ALLIAN | z stadii | JM | | LOS | ST | 12-36 | 35,7 | 711 |
| | | | | | | | | | | | |
| | ITION | TEAM | P | W | L | D | В | PF | PA | PD | PTS |
| 1 | | ROOSTERS | 24 | 18 | 6 | 0 | 2 | 594 | 300 | +291 | 40 |
| 2 | | BRONCOS | 24 | 17 | 7 | 0 | 2 | 574 | 379 | +195 | 38 |
| 3 | | COWBOYS | 24 | 17 | 7 | 0 | 2 | 587 | 454 | +133 | 38 |
| 4 | TO PA | STORM | 24 | 14 | 10 | 0 | 2 | 467 | 348 | +119 | 32 |
| 0 | | CHARKO | 0.4 | 4.4 | 10 | • | • | 400 | 470 | - | 00 |
| 6 | | SHARKS | 24 | 14 | 10 | 0 | 2 | 469 | 476 | -7 | 32 |
| 7 | | DDACONO | 24 | 13 | 11 | 0 | 2 | 465 | 467 | -2 | 30 |
| 8 | | DRAGONS | 24 | 12 | 12 | 0 | 2 | 435 | 408 | +27 | 28 |
| 9 | | SEA EAGLES | 24 | 11 | 13 | 0 | 2 | 458 | 492 | -34 | 26 |
| 10 | | RAIDERS | 24 | 10 | 14 | 0 | 2 | 577 | 569 | +8 | 24 |
| 11 | | PANTHERS | 24 | 9 | 15 15 | 0 | 2 | 399 | 477 | -78 -405 | 22 |
| 12 | | EELS | 24 | 9 | 15 15 | 0 | 2 | 448 | 573 500 | -125 | 22 |
| 13 | | WARRIORS | 24 | 9 | 15 15 | 0 | 2 | 445 | 588 | -143 | 22 |
| 14 15 | | TITANS TIGERS | 24 | 9 | 15 16 | 0 | 2 | 439 | 636 | -197 -75 | 22 |
| 15 16 | | | 24 | 8 | 16 | 0 | 2 | 487 459 | 562 612 | | 20 |
| 10] | | KNIGHTS | 24 | 8 | 16 | 0 | ۷ | 458 | 612 | -154 | 20 |



2015 NRL Player Statistics

| PLAYER | GAMES | TRIES | GOALS | F. GOALS | POINTS | |
|------------------|-------|-------|-------|----------|--------|--|
| BROWNE, Tim | 24 | 2 | 3 | 0 | 14 | |
| COOK, Damien | 5 | 4 | 0 | 0 | 16 | |
| EASTWOOD, Greg | 24 | 2 | 0 | 0 | 8 | |
| ESE'ESE, Herman | 1 | 0 | 0 | 0 | 0 | |
| FUALALO, Danny | 3 | 0 | 0 | 0 | 0 | |
| GRAHAM, James | 18 | 1 | 0 | 0 | 4 | |
| HODKINSON, Trent | 19 | 1 | 47 | 1 | 99 | |
| JACKSON, Josh | 23 | 2 | 0 | 0 | 8 | |
| KASIANO, Sam | 24 | 2 | 0 | 0 | 8 | |
| KAUFUSI, Antonio | 7 | 0 | 0 | 0 | 0 | |
| KLEMMER, David | 21 | 1 | 0 | 0 | 4 | |
| LAFAI, Tim | 20 | 5 | 1 | 0 | 22 | |
| LANE, Shaun | 14 | 5 | 0 | 0 | 20 | |
| LICHAA, Michael | 21 | 3 | 0 | 0 | 12 | |
| MBYE, Moses | 23 | 3 | 15 | 2 | 44 | |
| MORRIS, Brett | 16 | 9 | 0 | 0 | 36 | |
| MORRIS, Josh | 22 | 10 | 0 | 0 | 40 | |
| PERRETT, Lloyd | 14 | 0 | 0 | 0 | 0 | |
| PERRETT, Sam | 26 | 10 | 0 | 0 | 40 | |
| PHILLIPS, Tyrone | 1 | 0 | 0 | 0 | 0 | |
| PRITCHARD, Frank | 25 | 8 | 0 | 0 | 32 | |
| REYNOLDS, Josh | 17 | 3 | 0 | 2 | 14 | |
| RONA, Curtis | 25 | 23 | 0 | 0 | 92 | |
| STANLEY, Chase | 6 | 2 | 0 | 0 | 8 | |
| THOMPSON, Corey | 10 | 5 | 0 | 0 | 20 | |
| TOLMAN, Aiden | 21 | 1 | 0 | 0 | 4 | |
| WILLIAMS, Tony | 11 | 0 | 0 | 0 | 0 | |





2015 NSW Cup Season Review

Season 2015 saw a return of a competitive Bulldogs NSW Cup team that achieved good results in a number of areas. As a group of players they worked well in the difficult nature that is the NSW Cup, ensuring each week they prepared well and gave a performance worthy of the jumper and club they represent.

As always with NSW Cup, the player movement between the side, the NRL team and Auburn Warriors (our feeder team), had an impact on the experience that the side ran on with each week. A couple of our poorer results this year certainly reflect weeks where the depth of experience in the team was a little thin. These times also gave those players coming up into the team or moving up into NRL an opportunity to play at the next level. It was great to see Shaun Lane, Damien Cook, Herman Ess'ese, Tyrone Philips and Danny Fualalo grabbed that opportunity and played well in the NRL team. This role of preparing players for NRL through NSW Cup cannot be undervalued and as a club we are providing this pathway for our younger players.

Many times this year the NSW Cup team produced outstanding rugby league, to beat the Warriors three times, including a 50-point game in New Zealand and a Semi-Final win against an NRL looking team are a couple of the highlights of 2015. As a playing group they combined and worked very hard for each other and this was no more evident with the outstanding defensive effort in the first week of the finals against Norths. To grind out a great win and to see some of the great tries scored throughout the year where players pushed and supported the ball carrier was really pleasing.

The other major role the playing group did very well at this year was providing support to the NRL team, all players committed to their position in the side with enthusiasm and positivity. This commitment from all players made my role extremely easy and enjoyable, while emphasising a truly professional approach to their work.

For their tireless effort week in, week out, four players were selected in the NSW Cup 'Team of the Year'. Hooker Damien Cook, back rowers Shaun Lane and Adam Elliott, along with winger Tyrone Phillips all had consistent seasons and their selection in the side was a reflection of that. Cook was awarded the Terry Lamb Medal for NSW Cup 'Player of the Year', whilst Phillips scored the most tries across the whole competition, crossing for 23 tries in 23 appearances.

To the players moving on, thank you for your service and commitment over the years and hope your rugby league journey continues, to the players returning we will continue to strive for great results at the NSW Cup level and prepare you for that special day when Des calls upon you to wear that NRL jumper.



2015 NSW Cup Results

| ROU | ND | OPPONENT | VENUE | | | | RES | ULT | SCORE | | |
|-----|----------------|------------|--------|----------|--------|------|-----|-----|-------|------|----|
| 1 | | PANTHERS | PEPPE | R STADII | UM | | LC | ST | 20-26 | | |
| 2 | | WARRIORS | BELMO | RE SPO | RTS GR | OUND | W | ON | 26-18 | | |
| 3 | | TIGERS | LEICHH | HARDT O | VAL | | LC | ST | 32-34 | | |
| 4 | | R00S | BELMO | RE SPO | RTS GR | OUND | W | ON | 32-24 | | |
| 5 | | BEARS | BELMO | RE SPO | RTS GR | OUND | W | ON | 30-22 | | |
| 6 | | MAGPIES | PIRTEK | STADIU | IM | | LC | ST | 18-25 | | |
| 7 | | SEA EAGLES | ANZ ST | TADIUM | | | LO | ST | 14-18 | | |
| 8 | | KNIGHTS | MORRI | E BREEN | N OVAL | | LO | ST | 12-20 | | |
| 9 | 100 | MOUNTIES | GIO ST | ADIUM | | | LO | ST | 18-58 | | |
| 10 | JEYS" | JETS | BELMO | RE SPO | RTS GR | OUND | W | ON | 26-24 | | |
| 12 | 100 | MOUNTIES | BELMO | RE SPO | RTS GR | OUND | W | ON | 35-20 | | |
| 13 | | WARRIORS | MT SM | IART STA | ADIUM | | W | ON | 52-8 | | |
| 14 | | MAGPIES | BELMO | RE SPO | RTS GR | OUND | LO | ST | 4-16 | | |
| 16 | GUITERS | CUTTERS | WIN ST | TADIUM | | | W | ON | 44-28 | | |
| 18 | LUEYS" | JETS | HENS0 | n Park | | | W | ON | 30-26 | | |
| 19 | | PANTHERS | BELMO | RE SPO | RTS GR | OUND | W | ON | 24-10 | | |
| 20 | | KNIGHTS | BELMO | RE SPO | RTS GR | OUND | LO | ST | 34-35 | | |
| 21 | | BEARS | BELMO | RE SPO | RTS GR | OUND | LO | ST | 16-36 | | |
| 22 | | ROOS | MORRI | E BREEN | N OVAL | | W | ON | 29-22 | | |
| 23 | | SEA EAGLES | BELMO | RE SPO | RTS GR | OUND | LO | ST | 12-26 | | |
| 24 | CULLERS | CUTTERS | BELMO | RE SPO | RTS GR | OUND | W | ON | 32-8 | | |
| 25 | | TIGERS | BELMO | RE SPO | RTS GR | OUND | W | ON | 36-20 | | |
| EF | | BEARS | BELMO | RE SPO | RTS GR | OUND | W | ON | 22-4 | | |
| SF | | WARRIORS | JUBILE | E OVAL | | | W | ON | 33-20 | | |
| PF | | ROOS | LEICHH | HARDT O | VAL | | LC | ST | 20-44 | | |
| | | | | | | | | | | | |
| | | | | | | | | | | | |
| 1 | | MOUNTIES | 25 | 14 | 6 | 2 | 3 | 653 | 493 | +160 | 36 |
| 2 | | | 25 | 15 | 7 | 0 | 3 | 581 | 422 | +159 | 36 |
| 3 | | PANTHERS | 25 | 15 | 7 | 0 | 3 | 491 | 387 | +104 | 36 |
| 4 | | WARRIORS | 25 | 13 | 9 | 0 | 3 | 516 | 558 | -42 | 32 |
| 5 | | BULLDOGS | 25 | 12 | 10 | 0 | 3 | 578 | 524 | +54 | 30 |
| 6 | | SEA EAGLES | 25 | 11 | 11 | 0 | 3 | 584 | 571 | +13 | 28 |
| 7 | | KNIGHTS | 25 | 11 | 11 | 0 | 3 | 552 | 542 | +10 | 28 |
| 8 | | BEARS | 25 | 9 | 11 | 2 | 3 | 550 | 563 | -13 | 26 |
| 9 | | JETS | 25 | 8 | 13 | 1 | 3 | 492 | 560 | -68 | 23 |
| 10 | GUUERS | CUTTERS | 25 | 8 | 14 | 0 | 3 | 526 | 552 | -26 | 22 |
| 11 | | TIGERS | 25 | 7 | 14 | 1 | 3 | 460 | 586 | -126 | 21 |
| 12 | | MAGPIES | 25 | 6 | 16 | 0 | 3 | 402 | 627 | -225 | 18 |



2015 NSW Cup Player Statistics

| PLAYER | GAMES | TRIES | GOALS | F. GOALS | POINTS |
|--------------------|-------|-------|-------|----------|--------|
| CHISHOLM, Dane | 12 | 3 | 4 | 1 | 21 |
| CLARK, Brad | 19 | 4 | 0 | 0 | 16 |
| COOK, Damien | 20 | 2 | 0 | 0 | 8 |
| DODD, Levi | 25 | 9 | 34 | 0 | 104 |
| ELLIOTT, Adam | 23 | 3 | 1 | 0 | 14 |
| ESE'ESE, Herman | 18 | 1 | 0 | 0 | 4 |
| FRAWLEY, Matt | 25 | 1 | 0 | 1 | 5 |
| FUALALO, Danny | 18 | 3 | 0 | 0 | 12 |
| GRAHAM, Jaline | 25 | 10 | 0 | 1 | 41 |
| IONGI, Tupou | 3 | 0 | 0 | 0 | 0 |
| KAMIRE, Jake | 2 | 0 | 0 | 0 | 0 |
| KAUFUSI, Antonio | 18 | 0 | 0 | 0 | 0 |
| LANE, Shaun | 13 | 9 | 0 | 0 | 36 |
| LOKO, Jacob | 11 | 1 | 0 | 0 | 4 |
| MAKATOA, Makahesi | 15 | 1 | 0 | 0 | 4 |
| MBYE, Moses | 1 | 0 | 0 | 0 | 0 |
| McGRADY, Lindon | 14 | 5 | 5 | 0 | 30 |
| McINALLY, Jarrod | 20 | 17 | 0 | 0 | 68 |
| MINUTE, David | 16 | 1 | 0 | 0 | 4 |
| O'HANLON, Pat | 9 | 1 | 0 | 0 | 4 |
| PERRETT, Lloyd | 9 | 2 | 0 | 0 | 8 |
| PHILLIPS, Tyrone | 23 | 23 | 0 | 0 | 92 |
| RENNIE, Vince | 6 | 1 | 0 | 0 | 4 |
| SCHIRNACK, Jason | 21 | 0 | 0 | 0 | 0 |
| SOLWAY, Will | 2 | 0 | 0 | 0 | 0 |
| SORGE, Alex | 5 | 0 | 0 | 0 | 0 |
| STANLEY, Chase | 14 | 3 | 40 | 0 | 92 |
| SUKKAR, Elias | 1 | 0 | 0 | 0 | 0 |
| TASI, Tautalatasi | 14 | 9 | 0 | 0 | 36 |
| THOMPSON, Corey | 11 | 10 | 0 | 0 | 40 |
| TIA KALIFI, Junior | 1 | 0 | 0 | 0 | 0 |
| TSIKRIKAS, George | 12 | 2 | 0 | 0 | 8 |





2015 NYC Season Review

After what was a disappointing 2014 for the NYC side, 2015 looked like taking a similar path with four straight losses to open the season but a relatively strong middle section put the young pups in a position to qualify for the finals but results didn't go their way, finishing in 10th position after 26 rounds.

There was a mixture of young talent and players that were back for their second or third year, with names like Royce Hunt, Jake Kamire, Brad Keighran, Brandon Luamanu, Darcy Maroske, Michael Morgan, Alex Sorge and Renouf To'omaga the young men who would take on a leadership position in the squad.

It was a season where the side really struggled to find any consistency with no more than two victories in a row able to be put together at any one time.

The start of the season was a real struggle with defence being the major concern for Coach Scott Murray. With over 30 points leaked in each of the opening four matches, it was something that needed to change quickly. Upon reflection, the round five first half against the Rabbitohs will probably go down as one of the best halves of football for the season.

By mid-season it wasn't looking great for the side with five wins and seven losses registered but with a mixture of injuries and a number of players taking a little longer to be 'match fit', the squad knew the run into the back end of the season would be a lot better. Back rower and 2014 player of the year Renouf To'omaga missed the entire pre-season after recovering from off-season surgery whilst Harry Pondekas arrived late in the pre-season and took a while to become accustomed to the style of play.

A gutsy one-point win over the Melbourne Storm at Belmore and a strong performance against the Sharks in Round 20 gave the side a base leading into the closing rounds but without wins against the sides that were above them on the ladder, it was all too late for the team to scrape into the top eight.

Lock forward Darcy Maroske was awarded the Hazem El Masri 'NYC Player of the Year' Award after playing in every match of the year and being consistent in every performance.

Congratulations must also go to Renouf To'omaga who represented the Junior Kiwis for the second year in a row in the annual match against the Junior Kangaroos.

Whilst some players have departed the club with their career path now headed in another direction, a total of seven players have made the step up into the full-time training squad in preparation for season 2016.

The past two seasons has not seen any finals football played but one positive to come out of the NYC side has been the development of individuals. Over the past three seasons, six players (Herman Ese'ese, Danny Fualalo, Shaun Lane, Moses Mbye, Lloyd Perrett and Tyrone Phillips) have gone on to make their NRL debut after coming through the system and playing in the NYC. Everyone at the club is hopeful that this trend continues, with some promising players coming through the system.



2015 NYC Results

| ROU | IND | OPPONENT | VENU | E | | | RE | SULT | SCORE | | |
|-----|--------|------------|-------|----------|---------|------|----|------|-------|------|-----|
| 1 | | PANTHERS | PEPPE | R STADI | UM | | L | OST | 12-30 | | |
| 2 | | EELS | ANZ S | TADIUM | | | L | OST | 10-30 | | |
| 3 | | SEA EAGLES | BR00 | KVALE 0 | VAL | | L | OST | 16-34 | | |
| 4 | | TIGERS | ANZ S | TADIUM | | | L | OST | 22-34 | | |
| 5 | | RABBITOHS | ANZ S | TADIUM | | | W | /ON | 20-18 | | |
| 6 | RIME S | DRAGONS | ANZ S | TADIUM | | | W | /ON | 41-12 | | |
| 7 | | SEA EAGLES | BELM | ORE SPO | RTS GR | OUND | DF | RAW | 30-30 | | |
| 8 | | TIGERS | ANZ S | STADIUM | | | L | OST | 6-46 | | |
| 9 | | COWBOYS | 13009 | SMILES S | STADIUM | 1 | L | OST | 16-42 | | |
| 10 | 5 | ROOSTERS | BELM | ORE SPO | RTS GR | OUND | W | /ON | 28-20 | | |
| 11 | | RAIDERS | GIO S | TADIUM | | | L | OST | 28-32 | | |
| 13 | RIBES | DRAGONS | ANZ S | TADIUM | | | W | /ON | 31-18 | | |
| 14 | | TITANS | CBUS | SUPER S | STADIUN | Л | W | /ON | 23-10 | | |
| 15 | | PANTHERS | ANZ S | TADIUM | | | L | OST | 26-30 | | |
| 16 | | STORM | BELM | ORE SPO | RTS GR | OUND | W | /ON | 21-20 | | |
| 18 | | BRONCOS | ANZ S | TADIUM | | | L | OST | 14-26 | | |
| 19 | | EELS | ANZ S | TADIUM | | | DF | RAW | 16-16 | | |
| 20 | | SHARKS | BELM | ORE SPO | RTS GR | OUND | W | /ON | 38-10 | | |
| 21 | | ROOSTERS | ALLIA | NZ STAD | IUM | | L | OST | 26-30 | | |
| 22 | | BRONCOS | SUNC | ORP STA | DIUM | | L | OST | 30-33 | | |
| 23 | | TITANS | CENT | RAL COA | ST STAI | DIUM | L | OST | 30-32 | | |
| 24 | | RABBITOHS | ANZ S | TADIUM | | | W | /ON | 26-24 | | |
| 25 | | KNIGHTS | HUNT | er stad | IUM | | W | /ON | 52-18 | | |
| 26 | | WARRIORS | ANZ S | STADIUM | | | L | OST | 14-28 | | |
| POS | ITION | TEAM | P | W | L | D | В | PF | PA | PD | PTS |
| 1 | | PANTHERS | 24 | 20 | 4 | 0 | 2 | 774 | 434 | +340 | 44 |
| 2 | | COWBOYS | 24 | 19 | 4 | 1 | 2 | 923 | 452 | +471 | 43 |
| 3 | | BRONCOS | 24 | 17 | 6 | 1 | 2 | 833 | 570 | +263 | 39 |
| 4 | | SEA EAGLES | 24 | 13 | 8 | 3 | 2 | 698 | 568 | +130 | 33 |
| 5 | | TIGERS | 24 | 12 | 11 | 1 | 2 | 712 | 598 | +114 | 29 |
| 6 | | ROOSTERS | 24 | 12 | 11 | 1 | 2 | 731 | 670 | +61 | 29 |
| 7 | | WARRIORS | 24 | 11 | 11 | 2 | 2 | 658 | 562 | +96 | 28 |
| 8 | | RAIDERS | 24 | 12 | 12 | 0 | 2 | 646 | 811 | -165 | 28 |
| 9 | | STORM | 24 | 10 | 13 | 0 | 2 | 588 | 743 | -155 | 25 |
| 10 | | BULLDOGS | 24 | 9 | 13 | 2 | 2 | 580 | 625 | -45 | 24 |
| 11 | | KNIGHTS | 24 | 10 | 14 | 0 | 2 | 539 | 776 | -237 | 24 |
| 12 | | TITANS | 24 | 9 | 15 | 0 | 2 | 596 | 687 | -91 | 22 |
| 13 | | EELS | 24 | 8 | 14 | 2 | 2 | 541 | 754 | -213 | 22 |
| 14 | | DRAGONS | 24 | 8 | 16 | 0 | 2 | 574 | 716 | -142 | 20 |
| 15 | | SHARKS | 24 | 7 | 15 | 2 | 2 | 481 | 762 | -281 | 20 |
| 16 | | RABBITOHS | 24 | 6 | 16 | 2 | 2 | 528 | 674 | -146 | 18 |



2015 NYC Player Statistics

| PLAYER | GAMES | TRIES | GOALS | F. GOALS | POINTS | |
|-------------------------|-------|-------|-------|----------|--------|--|
| ALLOUCHE, Ali | 6 | 0 | 0 | 0 | 0 | |
| BERGAMIN, Josh | 22 | 6 | 2 | 0 | 28 | |
| BURCHELL, Joe | 4 | 1 | 0 | 0 | 4 | |
| COX, Brendan | 5 | 0 | 2 | 0 | 4 | |
| CUNNINGHAM, Chris | 2 | 0 | 0 | 0 | 0 | |
| FOMAI, John | 8 | 4 | 0 | 0 | 16 | |
| GARLICK, Bronson | 16 | 2 | 0 | 0 | 8 | |
| HAMILTON, Guy | 24 | 4 | 6 | 4 | 32 | |
| HUNT, Royce | 14 | 2 | 0 | 0 | 8 | |
| HUNT, Shawn | 3 | 0 | 0 | 0 | 0 | |
| JONES, Connor | 1 | 0 | 0 | 0 | 0 | |
| KAMIRE, Jake | 23 | 2 | 0 | 0 | 8 | |
| KEIGHRAN, Brad | 23 | 5 | 64 | 0 | 148 | |
| KRISANSKI-KENNEDY, Kyle | 1 | 2 | 0 | 0 | 8 | |
| LUAMANU, Brandon | 19 | 1 | 0 | 0 | 4 | |
| MAROSKE, Darcy | 24 | 1 | 0 | 0 | 4 | |
| MINUTE, Avia | 2 | 0 | 0 | 0 | 0 | |
| MONTGOMERY, Joshua | 4 | 0 | 0 | 0 | 0 | |
| MONTOYA, Marcelo | 19 | 14 | 0 | 0 | 56 | |
| MORGAN, Michael | 22 | 5 | 0 | 0 | 20 | |
| NATOLI, Ethan | 5 | 2 | 0 | 0 | 8 | |
| OKUNBOR, Jayden | 7 | 8 | 0 | 0 | 32 | |
| PONDEKAS, Harry | 20 | 11 | 0 | 0 | 44 | |
| RENNIE, Ruebenn | 15 | 5 | 0 | 0 | 20 | |
| ROGERS, Piki | 16 | 3 | 0 | 0 | 12 | |
| SMITH, Reimis | 15 | 11 | 0 | 0 | 44 | |
| SORGE, Alex | 18 | 5 | 0 | 0 | 20 | |
| SUBOTIN, Mitchell | 7 | 0 | 0 | 0 | 0 | |
| TAGALOA, Siaopo | 21 | 5 | 0 | 0 | 20 | |
| TAUHINU, Marvin | 1 | 0 | 0 | 0 | 0 | |
| TEAUPA, Valima | 9 | 0 | 0 | 0 | 0 | |
| TIATIA, Peter | 9 | 0 | 0 | 0 | 0 | |
| TO'OMAGA, Renouf | 23 | 7 | 0 | 0 | 28 | |





2015 Debutants & Milestones

Debutants

| MICHAEL LICHAA | Bulldogs NRL Debut | Round 1 vs Panthers | 08/03/2015 |
|-----------------|--------------------|-----------------------|------------|
| BRETT MORRIS | Bulldogs NRL Debut | Round 1 vs Panthers | 08/03/2015 |
| CURTIS RONA | Bulldogs NRL Debut | Round 1 vs Panthers | 08/03/2015 |
| ANTONIO KAUFUSI | Bulldogs NRL Debut | Round 6 vs Dragons | 12/04/2015 |
| HERMAN ESE'ESE | NRL Debut | Round 7 vs Sea Eagles | 17/04/2015 |
| DANNY FUALALO | NRL Debut | Round 7 vs Sea Eagles | 17/04/2015 |
| TYRONE PHILLIPS | NRL Debut | Round 11 vs Raiders | 24/05/2015 |
| SHAUN LANE | NRL Debut | Round 14 vs Titans | 14/06/2015 |

Milestones

| AIDEN TOLMAN | 150 NRL Games | Round 1 vs Panthers | 08/03/2015 |
|-----------------|-------------------------|-----------------------|------------|
| TRENT HODKINSON | 100 NRL Games | Round 3 vs Sea Eagles | 20/03/2015 |
| AIDEN TOLMAN | 100 Bulldogs Club Games | Round 4 vs Tigers | 27/03/2015 |
| AIDEN TOLMAN | 100 Bulldogs NRL Games | Round 4 vs Tigers | 27/03/2015 |
| ANTONIO KAUFUSI | 150 NRL Games | Round 11 vs Raiders | 24/05/2015 |
| JOSH REYNOLDS | 150 Bulldogs Club Games | Round 16 vs Storm | 29/06/2015 |
| JOSH JACKSON | 150 Bulldogs Club Games | Round 22 vs Broncos | 07/08/2015 |
| TRENT HODKINSON | 100 Bulldogs Club Games | Round 24 vs Rabbitohs | 21/08/2015 |
| FRANK PRITCHARD | 100 Bulldogs Club Games | Round 24 vs Rabbitohs | 21/08/2015 |
| FRANK PRITCHARD | 100 Bulldogs NRL Games | Round 24 vs Rabbitohs | 21/08/2015 |
| JOSH MORRIS | 150 Bulldogs Club Games | Round 26 vs Warriors | 06/09/2015 |

Award Recipients

BRETT MORRIS
AIDEN TOLMAN
DAMIEN COOK
DARCY MAROSKE
SHAUN LANE
JOSH JACKSON
TIM BROWNE
JOSH REYNOLDS

Dr. George Peponis Medal Dr. George Peponis Medal Terry Lamb Medal Hazem El Masri Medal Steve Mortimer Medal Coaches Award Les Johns Medal Peter Warren Medal NRL Player of the Year NRL Player of the Year NSW Cup Player of the Year Holden Cup Player of the Year Rookie of the Year

Clubman of the Year Community Service Award



2015 Representative Players



LEVI DODDNSW Residents



GREG EASTWOOD New Zealand



ADAM ELLIOTT NSW Residents



DANNY FUALALO NSW Residents



JAMES GRAHAM NRL All Stars England



TRENT HODKINSON NSW Blues



JOSH JACKSON NSW Blues Country Origin



SAM KASIANO Samoa



DAVID KLEMMER NSW Blues City Origin



BRETT MORRIS NSW Blues



JOSH MORRIS NSW Blues



FRANK PRITCHARD Samoa



JOSH REYNOLDS City Origin



CURTIS RONA New Zealand Tour



RENOUF TO'OMAGA Junior Kiwis

















Current Player Records

| PLAYER | NRL | RES | NYC | All | T | G | FG | PTS |
|-------------------------------------|-----|---------|---------|----------|--------|-----|----|---------|
| ALLOUCHE, Ali | 0 | 0 | 7 | 7 | 0 | 0 | 0 | 0 |
| BERGIMAN, Josh | 0 | 0 | 26 | 26 | 7 | 2 | 0 | 32 |
| BURCHELL, Joseph | 0 | 0 | 4 | 4 | 1 | 0 | 0 | 4 |
| BROWNE, Tim | 62 | 67 | 0 | 129 | 10 | 3 | 0 | 46 |
| CHISHOLM, Dane | 0 | 12 | 0 | 12 | 3 | 4 | 1 | 21 |
| CLARK, Brad | 0 | 39 | 0 | 39 | 4 | 0 | 0 | 16 |
| COOK, Damien | 7 | 37 | 0 | 44 | 8 | 0 | 0 | 32 |
| COX, Brendan | 0 | 0 | 22 | 22 | 3 | 21 | 0 | 54 |
| CUNNINGHAM, Chris | 0 | 0 | 2 | 2 | 0 | 0 | 0 | 0 |
| DODD, Levi | 0 | 45 | 0 | 45 | 18 | 34 | 0 | 140 |
| EASTWOOD, Greg | 129 | 2 | 0 | 131 | 13 | 0 | 0 | 52 |
| ELLIOTT, Adam | 0 | 26 | 30 | 56 | 12 | 0 | 0 | 48 |
| ESE'ESE, Herman | 1 | 18 | 36 | 55 | 9 | 1 | 0 | 38 |
| FOMAI, John | 0 | 0 | 8 | 8 | 3 | 0 | 0 | 12 |
| FRAWLEY, Matt | 0 | 25 | 0 | 25 | 1 | 0 | 0 | 4 |
| FUALALO, Danny | 3 | 32 | 55 | 90 | 15 | 0 | 0 | 60 |
| GARLICK, Bronson | 0 | 0 | 16 | 16 | 2 | 0 | 0 | 8 |
| GRAHAM, James | 90 | 0 | 0 | 90 | 8 | 0 | 0 | 32 |
| GRAHAM, Jaline | 0 | 48 | 41 | 89 | 31 | 13 | 1 | 151 |
| HAMILTON, Guy | 0 | 0 | 37 | 37 | 5 | 16 | 3 | 55 |
| HODKINSON, Trent | 92 | 9 | 0 | 101 | 14 | 211 | 11 | 489 |
| HUNT, Jamal | 0 | 0 | 3 | 3 | 0 | 0 | 0 | 0 |
| HUNT, Royce | 0 | 0 | 21 | 21 | 4 | 0 | 0 | 16 |
| IONGI, Tupou | 0 | 6 | 0 | 6 | 0 | 0 | 0 | 0 |
| JACKSON, Josh | 88 | 14 | 54 | 156 | 32 | 0 | 0 | 128 |
| JONES, Connor | 0 | 0 | 1 | 1 | 0 | 0 | 0 | 0 |
| KAMIRE, Jake | 0 | 2 | 47 | 49 | 3 | 0 | 0 | 12 |
| KASIANO, Sam | 94 | 10 | 22 | 126 | 22 | 0 | 0 | 88 |
| KAUFUSI, Antonio | 7 | 18 | 0 | 25 | 0 | 0 | 0 | 0 |
| KEIGHRAN, Brad | 0 | 0 | 41 | 41 | 6 | 93 | 2 | 212 |
| KLEMMER, David | 48 | 3 | 28 | 79 | 8 | 0 | 0 | 32 |
| KRISANSKI-KENNEDY, Kyle | | 0 | 10 | 10 | 6 | 0 | 0 | 24 |
| LAFAI, Tim | 73 | 20 | 32 | 125 | 61 | 55 | 0 | 354 |
| LANE, Shaun | 14 | 15 | 38 | 67 | 25 | 0 | 0 | 100 |
| LICHAA, Michael | 21 | 0 11 | 0 | 21 | 3 | 0 | 0 | 12 |
| LOKO, Jacob | 0 | | | 11 | 1 | 0 | | 4 |
| LUAMANU, Brendan | 0 | 0 49 | 39 5 | 39 54 | 2 | 0 | 0 | 8 |
| MAKATOA, Makahesi MAROSKE, Darcy | 0 | 0 | 38 | 38 | 5 1 | 0 | 0 | 20 4 |
| MBYE, Moses | 32 | 17 | 49 | 30 98 | 34 | 14 | 2 | 166 |
| いいしょし, いいしつどう | 32 | 1/ | 49 | 30 | J4 | 14 | _ | 100 |

| PLAYER | NRL | RES | NYC | All | T | G | FG | PTS |
|--------------------|-----|-----|-----|-----|----|-----|----|-----|
| McGRADY, Lindon | 0 | 29 | 1 | 30 | 13 | 6 | 0 | 64 |
| McNALLY, Jarrod | 0 | 20 | 0 | 20 | 17 | 0 | 0 | 54 |
| MINUTE, Avia | 0 | 0 | 3 | 3 | 0 | 0 | 0 | 0 |
| MINUTE, David | 0 | 37 | 46 | 83 | 30 | 1 | 0 | 122 |
| MONTGOMERY, Josh | 0 | 0 | 4 | 4 | 0 | 0 | 0 | 0 |
| MONTOYA, Marcelo | 0 | 0 | 28 | 28 | 17 | 0 | 0 | 68 |
| MORGAN, Michael | 0 | 0 | 46 | 46 | 16 | 0 | 0 | 44 |
| MORRIS, Brett | 16 | 0 | 0 | 16 | 9 | 0 | 0 | 36 |
| MORRIS, Josh | 150 | 2 | 0 | 152 | 82 | 0 | 0 | 328 |
| NATOLI, Ethan | 0 | 0 | 5 | 5 | 2 | 0 | 0 | 8 |
| O'HANLON, Pat | 12 | 17 | 0 | 29 | 3 | 0 | 0 | 12 |
| OKUNBOR, Jayden | 0 | 0 | 7 | 7 | 7 | 0 | 0 | 28 |
| PERRETT, Lloyd | 22 | 21 | 28 | 71 | 18 | 0 | 0 | 72 |
| PERRETT, Sam | 87 | 0 | 0 | 87 | 36 | 0 | 0 | 144 |
| PHILLIPS, Tyrone | 1 | 46 | 1 | 47 | 35 | 0 | 0 | 140 |
| PONDERKAS, Harry | 0 | 0 | 20 | 20 | 11 | 0 | 0 | 44 |
| PRITCHARD, Frank | 104 | 0 | 0 | 104 | 20 | 0 | 0 | 80 |
| RENNIE, Rueben | 0 | 0 | 15 | 15 | 6 | 0 | 0 | 24 |
| RENNIE, Vince | 0 | 6 | 0 | 6 | 1 | 0 | 0 | 4 |
| REYNOLDS, Josh | 96 | 39 | 21 | 156 | 59 | 118 | 3 | 475 |
| ROGERS, Piki | 0 | 0 | 16 | 16 | 4 | 0 | 0 | 16 |
| RONA, Curtis | 25 | 0 | 0 | 25 | 23 | 0 | 0 | 92 |
| SCHIRNACK, Jason | 0 | 21 | 0 | 21 | 0 | 0 | 0 | 0 |
| SMITH, Reimis | 0 | 0 | 15 | 15 | 12 | 0 | 0 | 48 |
| SOLWAY, Will | 0 | 2 | 0 | 2 | 0 | 0 | 0 | 0 |
| SORGE, Alex | 0 | 5 | 28 | 33 | 9 | 0 | 0 | 36 |
| STANLEY, Chase | 15 | 14 | 0 | 29 | 10 | 40 | 0 | 120 |
| SUBOTIN, Mitch | 0 | 0 | 7 | 7 | 0 | 0 | 0 | 0 |
| SUKKAR, Elias | 0 | 1 | 0 | 1 | 0 | 0 | 0 | 0 |
| TAGALOA, Siaopo | 0 | 0 | 21 | 21 | 5 | 0 | 0 | 20 |
| TASI, Tautalatasi | 0 | 16 | 14 | 30 | 20 | 0 | 0 | 80 |
| TAUHINU, Marvin | 0 | 0 | 1 | 1 | 0 | 0 | 0 | 0 |
| TEAUPA, Vailima | 0 | 0 | 9 | 9 | 0 | 0 | 0 | 0 |
| THOMPSON, Corey | 35 | 26 | 0 | 61 | 38 | 2 | 0 | 156 |
| TIA KILIFI, Junior | 2 | 48 | 0 | 50 | 24 | 2 | 0 | 100 |
| TIATIA, Peter | 0 | 0 | 9 | 9 | 0 | 0 | 0 | 0 |
| TOLMAN, Aiden | 117 | 0 | 0 | 117 | 6 | 0 | 0 | 24 |
| TOOAMAGA, Renouf | 0 | 0 | 56 | 56 | 16 | 0 | 0 | 64 |
| TSIKRIKAS, George | 0 | 12 | 10 | 22 | 2 | 0 | 0 | 8 |
| WILLIAMS, Tony | 61 | 0 | 0 | 61 | 9 | 0 | 0 | 36 |









Junior Representatives

HAROLD MATTHEWS CUP

The Harold Matthews Cup side performed very well under coach Frank Tripodina with the side finishing the regular season in third position on the ladder, having lost only one game.

The squad qualified for the Grand Final Qualifier, ultimately losing to the eventual winners, the Cronulla Sharks.

The result was a very positive one for the Bulldogs, as the squad of 25 was made up of 24 local juniors, with the token 'non' local having relocated from Melbourne with his family into the area and he now plays for the St Johns Eagles.

Individual performances to note for this group was the selection of Brandon Wakeham in the NSW Under 16 side that played Queensland at ANZ Stadium, as well as the Harold Matthews Cup 'Player of the Year' being awarded to Lachlan Talau, whose father Willie played for the Bulldogs in the late 1990's and early 2000's.

Coach Frank Tripodina is a local product having played and coached at St Johns Eagles. He has been in our Junior Development program for five years now. His willingness to learn and impart his knowledge into the development program is reflected in the advancements of this Under 15 & 16 age group.

| Results | | | |
|---------|--------------|-------|------|
| Round 1 | Newcastle | 34-18 | Win |
| Round 2 | Illawarra | 32-10 | Win |
| Round 3 | Cronulla | 12-10 | Win |
| Round 4 | Penrith | 28-22 | Win |
| Round 5 | South Sydney | 32-20 | Win |
| Round 6 | Bye | | |
| Round 7 | Canberra | 52-6 | Win |
| Round 8 | North Sydney | 32-6 | Win |
| Round 9 | Balmain | 13-16 | Loss |
| Finals | | | |
| Week 1 | Balmain | 26-6 | Win |
| Week 3 | Cronulla | 18-38 | Loss |

SG BALL CUP

The SG Ball Cup results were disappointing given the quality of the squad selected for the 2015 season.

In saying that, injury to key players hindered the pre-season and first few rounds of the competition. The forced changes every week hindered the team's ability to train and play with any form of consistency.

The side had to draft five players in to the squad over and above the 25 originally picked, just to enable the side to finish the season. The overall effort of the players cannot be faulted and their draw with eventual premiers, Cronulla, together with the win over the previously undefeated Balmain were indicative of what this group was capable of. Unfortunately being beaten late by Newcastle and Illawarra in the opening rounds hurt, together with two poor efforts against Souths and Penrith.

Individual performances of note for this squad was the selection of Adam Keighran and Jye Challenor to represent the Australian Schoolboys against the New Zealand Schoolboys in a two-test series. Adam in particular is the first graduate of the Bulldogs Youth High Performance Program to play for Australia.

| Results | | | |
|---------|--------------|-------|------|
| Round 1 | Newcastle | 26-34 | Loss |
| Round 2 | Illawarra | 12-18 | Loss |
| Round 3 | Cronulla | 16-16 | Draw |
| Round 4 | Penrith | 12-48 | Loss |
| Round 5 | South Sydney | 12-46 | Loss |
| Round 6 | Bye | | |
| Round 7 | Canberra | 22-44 | Loss |
| Round 8 | North Sydney | 50-4 | Win |
| Round 9 | Balmain | 26-14 | Win |

PLAYER OF THE YEAR



LACHLAN TALAU

PLAYER OF THE YEAR



JYE CHALLENOR







Junior League Report

It is my pleasure to write my third report in the position of the President of Canterbury-Bankstown District Junior Rugby League (CBDJRL) with respect to the 2015 season.

I would like to thank the hard work of our Chief Executive Officer, Kevin Shanaghan, who has been the driving force of our Junior League operation. Kevin has been greatly assisted by his office administration team – Annmaree Poole, Julie Afchal and Annette Sharpe. I would like to thank them for their efforts on behalf of myself and the participating clubs of the 2015 season.

Unfortunately, Kevin has, at the end of the season, moved on due to the change in the proposed Junior League structure. I wish him all the best in the future and thank him for his dedication in his administration work over the past eight years. He will be greatly missed.

I welcome Gavin Lawrence to this newly titled position of Competition Manager. I have only met Gavin briefly and wish him well in settling in quickly as the new 2016 season is just around the corner.

I would like to thank the Management Committee members Steve Ghidini, George Bakhos, Gary Williams, Mitchell Raimona and Lyndsay Roach for their continued support and dedication in supplying our young players with rules and regulations. This enabled them to play their chosen sport in a safe environment throughout the 2015 season. The support the committee has given to both Kevin and myself steered us in the direction where our association is the envy of other codes.

I would like to thank the senior football club for their continued support of the CBDJRL and the Canterbury League Club for their \$600,000 financial support, keeping young players enjoying the great game of rugby league.

Many thanks to all clubs, delegates, players, officials and sponsors of each participating club for the time and effort both on and off the field. This effort has assisted with the running of the 2015 season. Our administration staff thanks you.

The referees, headed by George Elias and the committee, continued to carry out a difficult job in a more than capable manner. This was not only in our Saturday competition but in the joint competition, the Sydney Combined Competition (SCC).

Thanks must also be given to the other stakeholders and NRL administration of the SCC for the senior competition, Souths, Wests, Balmain, St George, Cronulla and Brent Pilgrim for making this all possible. Senior football would not survive if each district stood alone.

On the downside of the competition once again was the number of send offs and disciplinary matters with coaches, trainers, supporters and clubs not addressing these issues.

The upside of the 2015 season included the following well deserved awards:

CLUB OF THE YEAR – Greenacre Tigers
JUNIOR CLUB CHAMPIONS – Bankstown Sports
SENIOR CLUB CHAMPIONS – St Johns Eagles
KAREN FOLKES AWARD – Rita Bakhos (St Johns Eagles)
JUNIOR LEAGUE APPRECIATION AWARD – Hassan Kowaider (Berala Bears)

Congratulations to the recipients of these awards and thank you for your involvement.

WAYNE OXFORD President CBJRL

2015 Membership Review

The 2015 season was a successful one from a Membership perspective, with a significant growth in Membership numbers and revenue.

As well as retaining 76% of 2014 Members, an additional 6,685 new Members were welcomed on board. Income from Memberships totaled \$1.96m (ex GST) for the year.

In 2015 the Bulldogs continued to grow the number of flexible, supporter and regional options again, further emphasising that Membership is simply not a Season Ticket to home matches, but a personalised way for all passionate fans to actively invest and engage in the Club well above a general supporter level. There were 4,012 Members in 2015 who signed up to a package with less than three game access entitlements.

Our strategy to continue to grow our interstate and international markets saw a high take up of our ACT, Victorian, Queensland, Western Australian and New Zealand packages, over 2,000 Memberships in total. We successfully held or participated in Member events in all these regions as well as Gosford, Newcastle and Townsville.

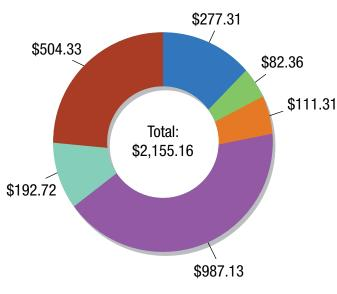
The program reached 18,224 Members, the first time the 18,000 mark had been reached in the Club's history. This was a 20% increase from 2014 and was the 8th successive year of significant growth. This puts us on a path to aim for 25,000 Members by 2018, as per our Strategic Plan and to help support the NRL's game-wide strategy of 400,000 Members by 2017.

There has been a 50% increase in Membership revenue generated over the 2011-2015 five year period and we will aim to continue to increase this to be invested back into the Club.

Membership community engagement and increasing the variety of member events, continues to be a focus for the Club. Member events ranged from the postponed Members' Christmas party in January, first year Member welcome, Member day in July, inaugural Members trivia night and Junior Members clinic. In addition, Platinum Plus Members attended an exclusive pre-Member Day function as well as a special Belmore tour.

The continued strength of the 18 Membership program was proven by the number of nominations each week for the 18 Member of the game jersey presentation. We also were pleased with the large number of Rookie (1st Year Members) nominations.

SEASON REVENUE BY PACKAGE



SUM OF TOTAL AMOUNT (THOUSANDS)



I would like to sincerely thank all those who became Bulldogs Members in 2015. Those who are proudly Bulldogs Born & Bred and are always willing to say they are #proudtobeabulldog. I hope to see you in 2016.

JAMES PETERS

Membership & Ticketing Manager





WE'VE GONE MOBILE!



STAY CONNECTED WITH ALL THINGS CANTERBURY.

EXCLUSIVE APP SPECIALS I WHAT'S ON I COMPETITIONS MENUS I SOCIAL MEDIA & MORE

SEARCH CANTERBURY LEAGUES







CELEBRATE WITH CANTERBURY

PRIVATE FUNCTION ROOMS AVAILABLE FOR

WEDDINGS I CHRISTENINGS I SPECIAL OCCASIONS I CORPORATE FUNCTIONS

FOR MORE INFORMATION VISIT CANTERBURY.COM.AU OR CALL 9704 7777











Sponsorship & Corporate **Partnerships**

Sponsorship

Following on from being the most-watched team in Australian sport on free-to-air TV in 2014, the Canterbury-Bankstown Bulldogs capped off another successful off-field performance in 2015.

KEY COMMERCIAL HIGHLIGHTS:

- Major Sponsor Jaycar received the second highest level of exposure behind the Cowboys (Premiership winners) in the NRL
- Attracted the highest NSW TV cumulative audience 2014 and 2015 in the NRL -41.7m
- Attracted the highest average NSW home crowds in 2015 in the NRL 19,684
- The most avid fans in the NRL 80% of supporter base

KEY SPONSORSHIP SIGNINGS:

- Re-signed Major Sponsor Jaycar Electronics for season 2016, extending the partnership to eight consecutive seasons
- Welcomed new bottom-back of jersey Sponsor, Opal Solar, as a playing-kit Sponsor for seasons 2016 and 2017

Corporate Partnerships

The Bulldogs Corporate Partnership program has been growing in leaps and bounds, and with the addition of the new 40/20 Club, the Bulldogs are now offering corporate entertainment solutions to over 200 businesses across the country.

KEY CORPORATE PARTNERSHIP HIGHLIGHTS:

- Returned Bulldogs Race Day to Corporate Event calendar
- Strong support across all key 80th year celebrations, including both Belmore matches and Gala Dinner
- Continued growth of bespoke Belmore Experiences for Corporate clients networking/conference events. Utilising keynote presentations from Raelene Castle, Des Hasler and the High Performance team.















Bulldogs in the Community

Bulldogs in the Community enjoyed another strong year in 2015, donating over \$100,000 to community and charitable organisations. Bulldogs players, Sapphires and staff contributed to 1,200 hours of their time interacting with the community. The Bulldogs delivered more than 1500 game day and training experiences to schools, charities, special guests and supporters who have fallen on hard times.

Bulldogs lead the conversation – White Ribbon Australia

Bulldogs became the first professional sporting team in Australia to sign on as major community partner with White Ribbon Australia. The Club has committed to assisting White Ribbon in their work to eliminate violence against women and children with a three year partnership. The Bulldogs commitment included:

- · Becoming a White Ribbon accredited work place & encouraging business partners to follow their lead
- Players trained to operate as White Ribbon Ambassadors
- The delivery of the White Ribbon Schools programme to five schools within the Canterbury-Bankstown District during every year of the partnership
- Promotion of White Ribbon messaging through game day activations
- Provision of significant fundraising opportunities for White Ribbon

Hodkinson continues to kick goals

Trent Hodkinson continued his work as a community ambassador. Trent was again nominated for the Ken Stephens Medal for his dedicated work to raising awareness of sick children. Trent also continued to pledge his kicking-tee from each game to a worthy recipient, Trent presented 22 people in need with their personalised tee and a signed photo to lift their spirits.

Bulldogs support Special Olympics Australia

Bulldogs are in the 4th year of supporting Special Olympics Australia. This year the Bulldogs held its annual Bulldogs Mini Special Olympics held at Belmore Sports Ground, with Special Olympic athletes invited to compete in teams alongside Bulldogs players and staff. The day included relays, obstacle course, tackle practice and touch footy. The competition was competitive but played in good spirits.

Bulldogs in schools

This year saw over 20,000 students engaged in clinics and carnivals across the Canterbury – Bankstown district. Students from Years 3 to Year 12 participated in programs like Back Yard League, Play NRL and Beyond the Goal Post. These programs are tailored to student's interests ranging from learning to play Rugby League to learning about coaching and refereeing.

Bulldogs promoting the game

- \$100,000 funds given to charities
- 335 Club Community appearances
- 1,231 hours spent in the community
- Over 20,000 local students engaged in Rugby League activities




First Grade Players Since 1935


Since our first premiership match against North Sydney on Thursday 25th April 1935, Canterbury-Bankstown has become one of the most successful clubs in premiership history. Winning a premiership is a great achievement for any Rugby League club — winning eight is an enormous feat.

The first Canterbury-Bankstown captain, Jack Morrison, pulled on the blue and white jumper in our inaugural match against North Sydney and since then a total of 766 players have followed suit in the top grade. These group of players have played a total of 1,757 matches, winning 914 at a winning rate of 52%. Collectively they have scored 30,439 points from 5,234 tries, 5,814 goals and 159 field goals.


























Achievements & Proud History

| Year | 1st Grade | Reserves | 3rd Grade | Presidents Cup | Jersey Flegg / NYC | SG Ball |
|--------------|----------------------------|----------------------|--------------------|---------------------|--------------------------------|----------------------------------|
| 1931 | | | | Premiers | | |
| 1936 | Semi Finalist | | | 1 101111010 | | |
| 1938 | Premiers | Semi-Finalist | Semi-Finalist | | | |
| 1939 | Semi-Finalist | Premiers | | | | |
| 1940 | Grand Finalist | | | | | |
| 1941 | Semi-Finalist | | | | | |
| 1942 | Premiers | | | Grand Finalist | | |
| 1945 | | Grand Finalist | | | | |
| 1946 | Finalist | | | | | |
| 1947 | Grand Finalist | | Grand Finalist | | | |
| 1948 | | | Semi-Finalist | | | |
| 1951 | | | Semi-Finalist | | | |
| 1952 | | Grand Finalist | | | | |
| 1953 | | Semi-Finalist | 0 | | | |
| 1959 | 0 | Finalist | Semi-Finalist | | | |
| 1960 | Semi-Finalist | | | | | Crond Finalist |
| 1962 | | Finalist | Grand Finalist | | Premiers | Grand Finalist |
| 1963 1965 | | rillalist | Granu Finansi | | ricilleis | Grand Finalist |
| 1966 | | | | | | Grand Finalist Grand Finalist |
| 1967 | Grand-Finalist | | | Semi-Finalist | | Semi-Finalist |
| 1968 | arana i manat | | | Grand Finalist | | Semi-Finalist |
| 1969 | | | Grand Finalist | Semi-Finalist | Finalist | Comi i manot |
| 1970 | Semi-Finalist | Semi-Finalist | Finalist | Semi-Finalist | Semi-Finalist | |
| 1971 | | Premiers | Premiers | Grand Finalist | Premiers | |
| 1972 | | Premiers | Grand Finalist | Grand Finalist | Semi-Finalist | Premiers |
| 1973 | Semi-Finalist | Semi-Finalist | Finalist | Semi-Finalist | | |
| 1974 | Grand Finalist | Finalist | Grand Finalist | | | |
| 1975 | Semi-Finalist | Semi-Finalist | Finalist | Grand Finalist | | |
| 1976 | Finalist | | Grand Finalist | Premiers | Premiers | |
| 1978 | Semi-Finalist | | | | | Premiers |
| 1979 | Grand Finalist | Grand Finalist | | | Premiers | |
| 1980 | Premiers | Premiers | | | | Semi-Finalist |
| 1981 | - | Semi-Finalist | | | Semi-Finalist | |
| 1983 | Finalist | Semi-Finalist | Semi-Finalist | O Ti I' . I | Premiers | |
| 1984 | Premiers | Canal Finalist | | Semi-Finalist | Semi-Finalist | O: Finalist |
| 1985 1986 | Premiers Grand Finalist | Semi-Finalist | | | Semi-Finalist | Semi-Finalist |
| 1987 | Granu Finansi | Semi-Finalist | | | | |
| 1988 | Premiers | Sciiii-i iiiaiist | | | | |
| 1990 | TIGITIGIS | | Semi-I | Finalist | Semi-Finalist | |
| 1991 | | | | niers | Semi-Finalist | |
| 1992 | | | | | Com i manor | Finalist |
| 1993 | Finalist | Finalist | | | Semi-Finalist | |
| 1994 | Grand Finalist | Semi-Finalist | Fina | alist | | |
| 1995 | Premiers | | | | | |
| 1997 | Semi-Finalist | Premiers | | | Finalist | |
| 1998 | Grand Finalist | Premiers | (Res. Grade played | for Presidents Cup) | | |
| 1999 | Semi Finalist | Semi-Finalist | | | Premiers | |
| 2000 | . | Premiers | | | Premiers | |
| 2001 | Semi-Finalist | ъ. | | | Premiers | 0 |
| 2002 | Com: Finally | Premiers | | | Finalist | Semi-Finalist |
| 2003 | Semi-Finalist | Semi-Finalist | | | Premiers | Comi Finalist |
| 2004 | Premiers | Semi-Finalist | | | Semi-Finalist Semi-Finalist | Semi-Finalist |
| 2005 2006 | Semi-Finalist | Semi-Finalist | | | Semi-Finalist Semi-Finalist | Semi-Finalist |
| 2007 | Semi-Finalist | Minor Premiers | | | Semi-Finalist | Semi-Finalist |
| 2007 | JUHIT IHAHAL | IVIIIIOI I IGIIIIGIS | | | Semi-Finalist | Semi-Finalist |
| 2009 | Semi-Finalist | Premiers | | | oomi-i manat | Premiers |
| 2010 | John Finanst | Premiers | | | Semi-Finalist | Grand Finalist |
| 2011 | | Premiers | | | Semi-Finalist | Grand Finalist |
| 2012 | Grand Finalist | Finalist | | | Semi-Finalist | |
| 2013 | Finalist | 5 | | | Semi-Finalist | Finalist |
| 2014 | Grand Finalist | | | | | |
| 2015 | Semi-Finalist | Prelim. Finalist | | | | |
| | | | | | | |

Grade Coaches Since 1935

| YEAR | | COACH | FINISHED | YEAR | | COACH | FINISHED |
|--------------|------------------------------------|---|--|------|---|--|---|
| 1935 | First Reserve Third | Ed (Tedda) Courtney A. Smith N. Fleming | Eighth Ninth Eighth | 1955 | First Reserve Third | Vic Hey Len Holmes Jim Dickenson | Ninth Eighth Tenth |
| 1936 | First Reserve Third | Frank Burge N. Fleming W. Richards | Semi-Finalist Sixth Sixth | 1956 | First Reserve Third | Vic Hey Len Holmes Alan Schwebel | Ninth Eighth Ninth |
| 1937 | First Reserve Third | George Mason N. Fleming N. Holmes | Fifth Seventh Ninth | 1957 | First Reserve Third | Col Geelan Cec Cooper Alan Schwebel | Ninth Seventh Sixth |
| 1938 | First Reserve Third | Jimmy Craig L. Wheely N. Fleming | Premiers Semi-Finalist Semi-Finalist | 1958 | First Reserve Third | Cec Cooper Fred Dunn Alan Schwebel | Ninth Ninth Sixth |
| 1939 | First Reserve Third | Jerry Brien L. Sheely N. Fleming | Semi-Finalist Premiers Eighth | 1959 | First Reserve Third | Cec Cooper Fred Dunn J. White | Ninth Finalist Semi-Finalist |
| 1940 | First Reserve | Alan Brady L. Sheely (to 6.7.40) Jim Duncombe (from 6.7.40) | Finalist Semi-Finalist | 1960 | First Reserve Third | Eddie Burns Jack White L. Hobbins | Semi-Finalist Fifth Seventh |
| 1941 | Third First Reserve | N. Fleming Ron Bailey Jim Duncombe | Eighth Semi-Finalist Eighth | 1961 | First Reserve Third | Eddie Burns Jack White L. Hobbins | Eighth Eighth Ninth |
| 1942 | Third First Reserve | Joe Gartner Jerry Brien (Manager) Joe Gartner | Eighth Premiers Sixth | 1962 | First Reserve Third | Eddie Burns M. Garbler Joe Palmer | Seventh Semi-Finalist Fifth |
| 1943 | Third First Reserve Third | Jim Dickenson Roy Kirkaldy Cec Fifield Jim Dickenson (to 3.6.43) | Sixth Eighth Eighth Eighth | 1963 | First Reserve Third First | Clive Churchill L. Osborne Joe Palmer Clive Churchill | Seventh Finalist Grand-Finalist Tenth |
| 1944 | First Reserve | Cec Fifield (from 3.6.43) Ron Bailey (to 3.6.44) | Eighth Fifth | 1965 | Reserve Third First | Ray Thornton Joe Palmer Eddie Burns | Tenth Fifth Ninth |
| 1945 | Third First | as well from 3.6.44) E. Elliot Bill Kelly | Eighth Sixth | 1966 | Reserve Third First | Ray Gartner Joe Palmer Roger Pearman | Ninth Ninth Eighth |
| 1946 | Reserve Third First | George Elley Ted Burdon Ross McKinnon | Grand-Finalist Seventh Finalist | | Reserve Third | Joe Palmer (to 9.6.66) Doug McManus (from 9.6.66) L. Osborne | Tenth Seventh |
| 1947 | Reserve Third First | Joe Gartner Gordon Clunas Ross McKinnon | Eighth Seventh Grand-Finalist | 1967 | First Reserve Third | Kevin Ryan L. Osborne R. Ambrose | Grand-Finalist Ninth Tenth |
| | Reserve Third | Bob Lindfield Gordon Clunas | Seventh Finalist | 1968 | First Reserve | Kevin Ryan M. Garbler | Eighth Eighth |
| 1948 1949 | First Reserve Third First | Arthur Halloway Joe Gartner Gordon Clunas Henry Porter | Fifth Seventh Semi-Finalist Seventh | 1969 | Third First Reserve Third | Malcolm Clift Kevin Ryan M. Garbler Malcolm Clift | Finalist Eighth Eighth Finalist |
| | Reserve Third | Tom Ezart Gordon Clunas | Seventh Eighth | 1970 | First Reserve | Kevin Ryan Malcolm Clift | Semi-Finalist Semi-Finalist |
| 1950 | First Reserve Third | Alby Why G. Whitmore Roy McCallum | Sixth Fifth Seventh | 1971 | Third First | Ray Thompson Bob Hagan (Full time Manager/Coach) | Finalist Fifth |
| 1951 | First Reserve | Vic Bulgin (to 1.5.51) Alby Why (from 14.5.51) G. Whitmore | Seventh Ninth | 1972 | Reserve Third First | Malcolm Clift Ray Thompson Bob Hagan | Premiers Premiers Fifth |
| 1952 | Third First Reserve | Alf Nixon Alby Why Eddie Burns | Fifth Ninth Grand-Finalist | 1973 | Reserve Third First | Malcolm Clift Ray Thompson Malcolm Clift | Premiers Grand-Finalist Prelim. Finalist |
| 1953 | Third First Reserve Third | Alf Nixon Jack Hampstead D. Doney Gordon Clunas | Fifth Fifth Semi-Finalist Seventh | 1974 | Reserve Under 23 First Reserve | Ray Thompson Barry Smith Malcolm Clift Ray Thompson | Semi-Finalist Finalist Grand-Finalist Finalist |
| 1954 | First Reserve Third | Jack Hampstead D. Doney Bob Baxter | Seventh Tenth Tenth | | Under 23 | K. Morgan | Grand-Finalist |

| YEAR | | COACH | FINISHED | YEAR | | COACH | FINISHED |
|------|---------------------|----------------------------------|----------------------------------|------|---------------------|--|----------------------------------|
| 1975 | First | Malcolm Clift | Prelim. Finalist | 1996 | First | Chris Anderson | Tenth |
| | Reserve Under 23 | Ray Thompson Barry Smith | Prelim. Finalist Finalist | 1007 | Reserve | Steve Folkes | Sixteenth |
| 1976 | First | Malcolm Clift | Finalist | 1997 | First Reserve | Chris Anderson Steve Folkes | Semi-Finalist Premiers |
| | Reserve | Barry Smith | Sixth | 1998 | First | Steve Folkes | Grand-Finalist |
| | Under 23 | Geoff Connell | Grand-Finalist | | Reserve | Terry Lamb | Premiers |
| 1977 | First | Malcolm Clift | Seventh | | Under 19 | Stan Cutler | Ninth |
| | Reserve Under 23 | Geoff Connell Clive Gartner | Sixth Sixth | 1999 | First Reserve | Steve Folkes Terry Lamb | Semi-Finalist Semi-Finalist |
| 1978 | First | Ted Glossop | Prelim. Finalist | | Under 19 | Kevin Moore | Premiers |
| | Reserve | Geoff Connell | Seventh | 2000 | First | Steve Folkes | Eleventh |
| 1070 | Under 23 | Barry Phillis | Tenth | | Reserve | Terry Lamb | Premiers |
| 1979 | First Reserve | Ted Glossop Geoff Connell | Grand-Finalist Grand-Finalist | 2001 | Under 20 First | Kevin Moore Steve Folkes | Premiers Semi-Finalist |
| | Under 23 | Phil Young | Eighth | 2001 | Reserve | Kevin Moore | Thirteenth |
| 1980 | First | Ted Glossop | Premiers | | Under 20 | Ricky Stuart | Premiers |
| | Reserve | Geoff Connell | Premiers | 2002 | First | Steve Folkes | Fifteenth |
| 1981 | Under 23 First | Phil Young Ted Glossop | Seventh Tenth | | Reserve | Kevin Moore | Premiers |
| 1901 | Reserve | Malcolm Clift | Fifth | 2003 | Under 20 First | Tony Carson Steve Folkes | Finalist Semi-Finalist |
| | Under 23 | Phil Young | Ninth | 2000 | Reserve | Kevin Moore | Semi-Finalist |
| 1982 | First | Ted Glossop | Seventh | | Under 19 | Andrew Patmore | Premiers |
| | Reserve Under 23 | Malcolm Clift Mick Hartas | Fourteenth Ninth | 2004 | First | Steve Folkes | Premiers |
| 1983 | First | Ted Glossop | Finalist | | Reserve Under 20 | Kevin Moore Andrew Patmore | Semi-Finalist Semi-Finalist |
| 1000 | Reserve | Ken Gentle | Semi-Finalist | 2005 | First | Steve Folkes | Twelfth |
| | Under 23 | Mick Hartas | Ninth | | Reserve | Wayne Lambkin | Semi-Finalist |
| 1984 | First | Warren Ryan | Premiers | 2000 | Under 20 | Andrew Patmore | Semi-Finalist |
| | Reserve Under 23 | Tony Charlton Ray Lee | Sixth Seventh | 2006 | First Reserve | Steve Folkes Wayne Lambkin | Prelim. Finalist Tenth |
| 1985 | First | Warren Ryan | Premiers | | Under 20 | Andrew Patmore | Semi-Finalist |
| | Reserve | Tony Charlton | Semi-Finalist | 2007 | First | Steve Folkes | Semi-Finalist |
| 1000 | Under 23 | David Waite | Seventh | | Reserve | Andrew Patmore | Minor Premiers |
| 1986 | First Reserve | Warren Ryan Tony Charlton | Grand-Finalist Eleventh | | Under 20 | Barry Ward | Finalist Semi-Finalist |
| | Under 23 | David Waite | Ninth | 2008 | First | Steve Folkes | Sixteenth |
| 1987 | First | Warren Ryan | Sixth | | Reserve | Terry Lamb | Eleventh |
| | Reserve | Phil Gould | Semi-Finalist | | Under 20 | Andrew Patmore | Semi-Finalist |
| 1988 | Under 23 First | David Waite Phil Gould | Twelfth Premiers | 2009 | First Reserve | Kevin Moore Terry Lamb | Prelim. Finalist Premiers |
| 1000 | Reserve | Ken Wilson | Eighth | | Under 20 | Andrew Patmore | Eleventh |
| | Third | Ken Gentle | Fourteenth | 2010 | First | Kevin Moore | Thirteenth |
| 1989 | First | Phil Gould | Seventh | | Reserve | Justin Holbrook | Premiers |
| | Reserve Under 21 | Darryl Brohman Chris Anderson | Twelfth Sixth | 2011 | Under 20 First | Andrew Patmore Kevin Moore (to Rd 18) | Semi-Finalist Ninth |
| 1990 | First | Chris Anderson | Fifth | 2011 | riiot | Jim Dymock (from Rd 19) | MIIIII |
| | Reserve | Stan Cutler | Fourteenth | | Reserve | Justin Holbrook | Premiers |
| 1001 | Under 21 | Geoff Robinson | Fifth | 0040 | Under 20 | Andrew Patmore | Prelim. Finalist |
| 1991 | First Reserve | Chris Anderson Ian Schubert | Seventh Tenth | 2012 | First | Des Hasler | Minor Premiers Grand-Finalist |
| | Under 21 | Geoff Robinson | Premiers | | Reserve | Barry Ward | Minor Premiers |
| 1992 | First | Chris Anderson | Seventh | | | , | Finalist |
| | Reserve | Ian Schubert | Tenth | | Under 20 | Andrew Patmore | Minor Premiers |
| 1993 | Under 21 First | Geoff Robinson Chris Anderson | Eleventh Prelim. Finalist | 2013 | First | Des Hasler | Finalist Finalist |
| 1000 | Reserve | lan Schubert (to 22.3.93) | Prelim. Finalist | 2013 | Reserve | Barry Ward | Twelfth |
| | | Phil Charlton (from 22.3.93) | | | Under 20 | Andrew Patmore | Prelim. Finalist |
| 1004 | Under 21 | Scott Tronc | Fourteenth | 2014 | First | Des Hasler | Grand-Finalist |
| 1994 | First Reserve | Chris Anderson Phil Charlton | Grand-Finalist Semi-Finalist | | Reserve | Barry Ward (to Rd 2) | Elovonth |
| | Under 21 | Garry Hughes | Finalist | | Under 20 | Andrew Patmore (from Rd 3) Andrew Patmore (to Rd 2) | LIEVEIIIII |
| 1995 | First | Chris Anderson | Premiers | | J301 20 | Scott Murray (from Rd 3) | Sixteenth |
| | Reserve | Phil Charlton | Fourteenth | 2015 | First | Des Hasler | Semi-Finalist |
| | | | | | Reserve | Andrew Patmore | Prelim. Finalist |
| | | | | | Under 20 | Scott Murray | Tenth |



Director's Report

Director's Report

50

The directors present their report together with the financial report of Bulldogs Rugby League Club Limited (the Company) and of the consolidated entity, being the Company and its controlled entity for the financial year ended 31 October 2015 and the auditor's report thereon.

1 Directors

The directors of the Company at any time during or since the end of the financial year are:

Name, qualifications and independence status

Experience, special responsibilities and other directorships Age

Mr Raymond Dib J.P. GAICD Chairman



Chairman of Bulldogs Rugby League Club Limited since 14 February 2010 Director of Bulldogs Rugby League Club Limited since 11 February 2007

Director of Canterbury League Club Limited since March 2010

Member of Canterbury League Club Limited Audit Committee since July 2010

Member Project Control Group since June 2011

Member Joint Management Committee since February 2010

Director NSW Rugby League since 2010

Director of NSW Leagues Club

Graduate of Australian Institute of Company Directors

Member Australian Institute of Company Directors

Managing Director Dib Steadfast

Certificate IV in Corporate Governance

Former Director Australian Rugby League

Former Member NRL Partnership

Diploma Sports Science

Australian Sports Medal

Former Bulldogs Rugby League Football Club Trainer and player

Former Australian & World Universities R.L. Representative

Advanced Diploma Financial Services (Insurance Broking)

Advanced Diploma Financial Services (Financial Planning)

Mr Arthur Coorey



58 Director of Bulldogs Rugby League Club Limited since 28 August 2008 Director and Co-Managing Director, Stewarts Gentlemen's Outfitters Sydney

Member Canterbury League Club Limited

Member City Tattersalls Club

Member Royal Motor Yacht Club of NSW

Gold Member Sydney Cricket Ground/Sydney Football Stadium

Deputy Delegate to New South Wales Rugby League

Member Disciplinary Sub-Committee since August 2011

Member Project Control Group since June 2011

Executive Board Member of Bulldogs Rugby League Football Club

Life Member Bulldogs Rugby League Club Limited

Vice President/Director of Canterbury League Club since 31 March 2010

Corporate Governance Training 2012

Mr Anthony Elias



50 Director of Bulldogs Rugby League Club Limited since 28 November 2002

Franchise Development Manager - Sydney Tools

National Sales Manager - Ascent Footwear Company 2006-2014

Former Operations Manager (19 years) - The Athletes Foot

Former player and captain of Premiership winning Jersey Flegg Rugby League Team 1983

Former Football Club player, 1983 to 1988

Member of Ambassadors Club

Member of Executive Management Committee of Bulldogs Rugby League Club since 15 February 2010

Board representative on Bulldogs League Club Limited from 15 April 2008 to 31 March 2010

Member of Merchandise Committee of Bulldogs Rugby League Club since April 2012

Life member of Bulldogs Rugby League Club Limited

1 Directors (continued)

The directors of the Company at any time during or since the end of the financial year are:

Name, qualifications and independence status

Age Experience, special responsibilities and other directorships

Mr Andrew Farrar



53 Director of Bulldogs Rugby League Club Limited since 17 February 2008

Diploma in Surveying

Former player of Bulldogs Football Club

Represented NSW State of Origin - Australian R.L.F Life member of Bulldogs Rugby League Club Limited

Australian Sports Medal

6 years NRL 1st Grade Head Coach

4 years Assistant Coach - Development in NRL/Super League U.K.

Member of Bulldogs Ambassador's Club

Appointed as the New South Wales State of Origin manager during 2014

Mr Anter Isaac



41 Director of Bulldogs Rugby League Club Limited since 9 February 2014

Managing Director, Kleinmann Wang since 2007

Bachelor of Commerce (Accounting sub Corporate Law & Business Management, 1996)

Certified Practicing Accountant, 2001

Director Bulldogs Rugby League Club Limited since 2014

Director Football NSW since 2013

Lead Consultant and Curriculum Developer, FIFA Performance Expert Panel since 2009

Lecturer and Masters Programme Curriculum Developer, International Centre for Sports Studies

(CIES), University of Neuchâtel, Switzerland since 2012

Chief Strategic Advisor, Beverly Hills Film Festival since 2007

Member of Canterbury League Club

Member of Bulldogs Rugby League Club Limited

Member Australian Institute of Company Directors

Mr Peter McMahon BA, LLB (Syd), FAPI



59 Director of Bulldogs Rugby League Club Limited since 23 November 2011

Partner, Clayton Utz since 1989 (including term as National Managing Partner, 2000-2001)

Bachelor of Arts (University of Sydney, 1977)

Bachelor of Laws (University of Sydney, 1979)

Fellow of Australian Property Institute (from 20 May 2015)

Leadership in Professional Service Firms, Harvard Business School (USA), 1998

Regional Vice Chair (Asia Pacific) for Real Estate in Lex Mundi (the world's leading association of independent law firms) (2009 -2014)

Chair Elect for Lex Mundi Real Estate (2014 - 2015)

Global Chair for Lex Mundi Real Estate from 8 May 2015)

Regional Vice Chair (Asia Pacific) for Agribusiness in Lex Mundi (2011 - present)

Member of Property Council of Australia

Past Chairman of Property Law Reform Alliance (and Property Council representative on PLRA)

Trustee of Committee for the Economic Development of Australia (CEDA) (since 2000)

Life Member of University of Sydney Union (since 1979)

Foundation Member of Australian Turf Club (formerly being member of both Australian Jockey

Club and Sydney Turf Club)

Member of Sydney Cricket Ground Trust (since 1985)

Member of Canterbury League Club Limited

Member of Bulldogs Rugby League Club Limited

Director of Canterbury League Club Limited since 19 March 2014

Name, qualifications and independence status

Age Experience, special responsibilities and other directorships

Mr Stephen Mortimer OAM Degree in Agricultural Science, Dip Ed.

59



Director of Bulldogs Rugby League Club Limited since 9 February 2014
Director of Steve Mortimer Marketing & Promotions Pty Limited since 1984
Founder and Managing Director of Australian Shuffleboard Pty Limited 1989-2002
Australian Shuffleboard relaunched under SMMP Pty Ltd in 2015
The Athletes Foot Shop (Bankstown & Roselands) Franchisee 1984-1988

Bulldogs Rugby League Club Limited, CEO 2002-2004

Director of ANZ Stadium Club

Berries/Bulldogs Rugby League Football Club player 1976-1988

Played in 6 NRL Grand Finals for Bulldogs

4 Grand Final Premierships 1980, 1988, Captain of Bulldogs Premiers 1984, 1985

Represented Australia 1982-1985 (9 tests)

Captained NSW to first State of Origin series win 1985

Voted as one of the 100 greatest ARL players in 2008 celebrating the "Centenary of Rugby League"

Life Member of the Bulldogs Rugby League Club Limited since 1988 Life Member of Canterbury League Club Limited since 2013 Patron, Newhaven Farm (Intellectual Disability Support Service) Member, ClubGRANTS Sub-Committee since February 2011 Director of Canterbury League Club Limited since 1 January 2003

Corporate Governance Training 2012 Max Employment Ambassador

2 Company secretary

Ms Raelene Castle (the Company's Chief Executive Officer) was appointed to the position of Company Secretary on 31 July 2013.

3 Director's meetings

The number of directors' meetings held (including meetings of committees of directors) and attendance by each of the directors of the Company during the financial year were as follows:

| Director | Board | Board Meetings | | Finance, Risk & Audit Committee Meetings | | | | |
|-------------|-------|----------------|---|--|--|--|--|--|
| | Α | В | Α | В | | | | |
| R. Dib | 12 | 12 | 7 | 7 | | | | |
| A. Coorey | 11 | 12 | 7 | 7 | | | | |
| A. Elias | 11 | 12 | 6 | 7 | | | | |
| A. Farrar | 9 | 12 | - | - | | | | |
| A. Isaac | 10 | 12 | 6 | 7 | | | | |
| P. McMahon | 10 | 12 | - | - | | | | |
| S. Mortimer | 10 | 12 | - | - | | | | |

A - Number of meetings attended

B - Number of meetings held during the time the director held office during the year

4 Company strategy, objectives and principal activities

Company strategy and objectives

Vision: Bulldogs, the family club that unites and inspires.

Values: Tough, Resilient, Family.

Mission and 1. Deliver an innovative football program that delivers consistent, unmatched on field success and nurtures local talent.

objectives: 2. Leverage 'the Bulldogs effect' to support harmony and social change.

3. Set the benchmark for the game day and fan experience.

4. Maximise the Bulldogs strong brand and the commercialisation of assets.

5. Build a resilient organisation to protect and grow the Bulldogs' legacy.

Principal activities:

The principal activities of the consolidated entity during the course of the financial year were the operation of registered clubs and the promotion of rugby league.

There were no significant changes in the nature of the activities of the consolidated entity during the year.

5 Operating and financial review and performance measurement

Overview of the consolidated entity

The profit after tax from continuing operations of the consolidated entity for the year ended 31 October 2015 was \$10,549,753 (2014: \$8,923,098).

The net operating result from continuing operations was impacted by:

- Increase in gaming revenue by \$5,828,997
- Decrease in catering revenue by \$280,340
- Decrease in functions revenue by \$144,722
- Increase in beverages revenue by \$927,309
- Decrease in net gain arising from changes in the fair value of investment properties by \$1,342,562
- Increase in personnel expenses by \$3.346.926
- Decrease in members amenities expenses by \$300,217
- Increase in poker machine licences and taxes by \$1,737,384
- Decrease in property expenses by \$376,727
- · Increase in donations and sponsorships by \$93,617
- Decrease in consulting and professional fees by \$329,620
- Increase in depreciation expenses of \$58,591

After taking into account discontinued operations, the profit after tax of the consolidated entity for the year ended 31 October 2015 was \$10,296,095 (2014: \$1,443,005).

Overview of the Company

The profit after tax of the Company for the year ended 31 October 2015 was \$661,165 (2014: \$645,165).

The net operating result of the Company was impacted by:

- Increase in functions revenue by \$261,423
- Increase in sponsorship revenue by \$625,179
- Increase in season tickets and gate receipts by \$304,294
- Increase in grants received by \$38,000
- Decrease in merchandise revenue by \$461,547
- Increase in personnel expenses by \$1,632,019
- Decrease in cost of sales by \$306,889
- Increase in property expenses by \$10,445

Performance measurement

The consolidated entity's financial performance is continually measured against internally set Key Performance Indicators (KPIs) in core business activities including commercial revenues and football operations.

6 Membership

The Company is a company limited by guarantee and without share capital. The numbers of members as at 31 October 2015 were 1,027 (2014: 1,068).

In accordance with the Constitution of the Company, every member of the Company undertakes to contribute an amount limited to \$10 per member in the event of the winding up of the Company during the time that he or she is a member or within one year thereafter. Total amount that members are liable as at 31 October 2015 is \$10,270 (2014: \$10,680).

7 Likely future developments

During the forthcoming year, the consolidated entity will continue to develop the Belmore premises in accordance with its Masterplan.

8 Events subsequent to reporting date

There has not arisen in the interval between the end of the financial period and the date of this report any other item, transaction or event of a material and unusual nature likely, in the opinion of the directors of the Company, to affect significantly the operations of the Company and the consolidated entity, the results of those operations, or the state of affairs of the Company and the consolidated entity.

9 Lead auditor's independence declaration

The Lead auditor's independence declaration under S307C is set out on page 8 and forms part of the directors' report for financial year ended 31 October 2015.

This report is made in accordance with a resolution of the directors:



Raymond Dib *Chairman*

Dated at Belmore this 16th day of December 2015.



Lead Auditor's Independence Declaration under Section 307C of the Corporations Act 2001

To: the directors of Bulldogs Rugby League Club Limited

I declare that, to the best of my knowledge and belief, in relation to the audit for the financial year ended 31 October 2015 there have been:

- (i) no contraventions of the auditor independence requirements as set out in the Corporations Act 2001 in relation to the audit; and
- (ii) no contraventions of any applicable code of professional conduct in relation to the audit

Cameron Roan Partner

Sydney 16th December 2015



Financial Report

BULLDOGS RUGBY LEAGUE CLUB LIMITED & ITS CONTROLLED ENTITY

Statements of comprehensive income

For the year ended 31 October 2015

| | | Consolidated | | Com | Company | |
|--|---------|--|--|---|---|--|
| | Note | 2015 | 2014 Restated* | 2015 | 2014 | |
| Continuing operations Revenue Other income Net gain arising from changes in the fair value of | 4 12 | 108,067,139 1,212,446 | 102,444,167 238,461 1,342,562 | 25,290,665 999,374 - | 24,583,261 - - | |
| investment property | | | | | | |
| Changes in inventories Materials and consumables used Poker machine licences and taxes | | (9,181) (5,071,506) (21,083,927) | (64,914) (5,135,620) (19,346,543) | 112,221 (1,636,577) | (64,035) (1,767,210) | |
| Personnel expenses Property expenses Members' amenities expense | 5 | (44,151,828) (4,482,475) (3,421,508) | (40,804,902) (4,859,202) (3,472,906) | (17,172,723) (602,819) | (15,540,704) (592,374) | |
| Donations and sponsorships Security expense Repairs and maintenance | | (924,221) (112,938) (3,278,186) | (830,604) (102,866) (3,275,999) | (102,943) | (113,245) | |
| Consulting and professional fees Gain/(loss) on disposal of non-current assets Other expenses Hospitality and promotional expenses | | (512,284) 578,913 (3,725,430) (1,620,531) | (841,904) (180,275) (3,689,392) (1,511,523) | (104,380) (39,234) (1,381,148) (1,949,792) | (212,957) (30,842) (1,391,499) (1,577,239) | |
| Game day and on-field expenses | | (2,409,718) | (2,340,458) | (2,411,261) | (2,341,185) | |
| Earnings before financing incomes/costs, depreciation, impairment and grants paid | | 19,054,765 | 17,568,082 | 1,001,383 | 951,971 | |
| Depreciation expense Grants paid | | (7,462,414) (590,000) | (7,403,823) (589,500) | (329,245) | (299,562) | |
| Results from operating activities | | 11,002,351 | 9,574,759 | 672,138 | 652,409 | |
| Finance income Finance costs | | 612,069 (12,997) | 420,227 (13,820) | 1,413 (12,386) | 6,385 (13,629) | |
| Net finance income/(costs) | 6 | 599,072 | 406,407 | (10,973) | (7,244) | |
| Profit before tax Tax expense | 7 | 11,601,423 (1,051,670) | 9,981,166 (1,058,068) | 661,165 - | 645,165 - | |
| Profit from continuing operations | | 10,549,753 | 8,923,098 | 661,165 | 645,165 | |
| Discontinued operations Loss from discontinued operations, net of tax | 8 | (253,658) | (7,480,093) | - | - | |
| Profit for the year | | 10,296,095 | 1,443,005 | 661,165 | 645,165 | |
| Other comprehensive income | | - | - | - | - | |
| Total comprehensive income for the year | | 10,296,095 | 1,443,005 | 661,165 | 645,165 | |
| Profit attributable to: Owners of the Company | | 10,296,095 | 1,443,005 | 661,165 | 645,165 | |
| Profit for the year | | 10,296,095 | 1,443,005 | 661,165 | 645,165 | |
| Total comprehensive income attributable to: Owners of the Company | | 10,296,095 | 1,443,005 | 661,165 | 645,165 | |
| Total comprehensive income for the year | | 10,296,095 | 1,443,005 | 661,165 | 645,165 | |

^{*} Refer to Note 30

Statements of financial position

For the year ended 31 October 2015

| | | Consolidated | | Comp | Company | |
|---|------|--------------|-------------|-----------|-----------|--|
| | Note | 2015 | 2014 | 2015 | 2014 | |
| Assets Cash and cash equivalents | 9 | 22,407,173 | 19,100,381 | 2,572 | 1,243,270 | |
| Trade and other receivables | 10 | 13,824,069 | 2,689,135 | 634,101 | 846,690 | |
| Inventories | 11 | 825,406 | 834,587 | 238,994 | 126,773 | |
| Prepayments | | 1,366,519 | 632,051 | 247,586 | 133,873 | |
| Assets classified as held for sale | 13 | - | 11,878,408 | - | - | |
| Current tax receivable | .0 | - | 151,633 | - | - | |
| Total current assets | | 38,423,167 | 35,286,195 | 1,123,253 | 2,350,606 | |
| Investment property | 12 | 7,986,766 | 6,390,000 | | | |
| Deferred tax assets | 14 | 1,569,056 | 1,584,099 | - | - | |
| Property, plant and equipment | 15 | 118,128,732 | 110,531,444 | 2,086,845 | 1,556,908 | |
| Intangible assets | 17 | 4,317,682 | 4,317,682 | - | - | |
| Total non-current assets | | 132,002,236 | 122,823,225 | 2,086,845 | 1,556,908 | |
| Total assets | | 170,425,405 | 158,109,420 | 3,210,098 | 3,907,514 | |
| Liabilities | | | | | | |
| Bank overdraft | 9 | 468,201 | _ | 468,201 | _ | |
| Trade and other payables | 18 | 10,949,275 | 9,884,738 | 1,290,437 | 3,166,298 | |
| Loans and borrowings | 20 | 47,324 | 58,612 | 47,324 | 58,612 | |
| Employee benefits | 21 | 2,599,443 | 2,578,609 | 227,713 | 284,384 | |
| Current tax payable | | 580,565 | - | , - | , - | |
| Liabilities classified as held for sale | 13 | - | 228,408 | - | - | |
| Provisions | 19 | 216,253 | - | - | - | |
| Total current liabilities | | 14,861,061 | 12,750,367 | 2,033,675 | 3,509,294 | |
| Loans and borrowings | 20 | 194,448 | 119,256 | 194,448 | 119,256 | |
| Employee benefits | 21 | 299,922 | 354,718 | 86,601 | 44,755 | |
| Provisions | 2. | 2,000 | 113,202 | 2,000 | 2,000 | |
| Total non-current liabilities | | 496,370 | 587,176 | 283,049 | 166,011 | |
| Total liabilities | | 15,357,431 | 13,337,543 | 2,316,724 | 3,675,305 | |
| Net assets | | 155,067,972 | 144,771,877 | 893,374 | 232,209 | |
| Members' funds | | | | | | |
| Amalgamation reserve | | 9,103,825 | 9,103,825 | _ | - | |
| Retained earnings | | 145,964,147 | 135,668,052 | 893,374 | 232,209 | |
| Total members' funds | | 155,067,972 | 144,771,877 | 893,374 | 232,209 | |

Statements of changes in members' funds

For the year ended 31 October 2015

| Consolidated | Note | Amalgamation reserve | Retained earnings | Total members' funds |
|---|------|----------------------|-------------------|-------------------------|
| Balance at 1 November 2013 | | 9,103,825 | 134,225,047 | 143,328,872 |
| Profit for the year Other comprehensive income | | - | 1,443,005 | 1,443,005 |
| Total comprehensive income for the year | | - | 1,443,005 | 1,443,005 |
| Balance at 31 October 2014 | | 9,103,825 | 135,668,052 | 144,771,877 |
| Balance at 1 November 2014 | | 9,103,825 | 135,668,052 | 144,771,877 |
| Profit for the year | | - | 10,296,095 | 10,296,095 |
| Other comprehensive income | | - | - | - |
| Total comprehensive income for the year | | - | 10,296,095 | 10,296,095 |
| Balance at 31 October 2015 | | 9,103,825 | 145,964,147 | 155,067,972 |

| Company | Amalgamation reserve | (Accumulated losses)/Retained Earnings | Total members' funds |
|--|----------------------|--|---------------------------|
| Balance at 1 November 2013 | - | (412,956) | (412,956) |
| Profit for the year Other comprehensive income | - | 645,165 | 645,165 |
| Total comprehensive income for the year Balance at 31 October 2014 | | 645,165 232,209 | 645,165 232,209 |
| Balance at 1 November 2014 | - | 232,209 | 232,209 |
| Profit for the year Other comprehensive income | - | 661,165 - | 661,165 - |
| Total comprehensive income for the year Balance at 31 October 2015 | - | 661,165 893,374 | 661,165 893,374 |

^{*} Refer to Note 30

Statements of cash flows

For the year ended 31 October 2015

| | | Consolidated | | Company | |
|--|------|---------------|-------------------|--------------|--------------|
| | Note | 2015 | 2014 Restated* | 2015 | 2014 |
| Cash flows from operating activities | | | | | |
| Cash receipts from customers | | 121,878,231 | 118,532,182 | 28,032,321 | 26,514,061 |
| Cash paid to suppliers and employees | | (104,473,750) | (102,272,975) | (28,895,735) | (24,979,014) |
| Cash generated from operations | | 17,404,481 | 16,259,207 | (863,414) | 1,535,047 |
| Interest paid | | (12,997) | (13,820) | (12,386) | (13,629) |
| Income tax paid | | (160,462) | (554,717) | - | - |
| Interest received | | 612,069 | 420,227 | 1,413 | 6,385 |
| Net cash from/(used in) operating activities | | 17,843,091 | 16,110,897 | (874,387) | 1,527,803 |
| Cash flows from investing activities | | | | | |
| Proceeds from sale of property, plant and equipment | | 251,045 | 290,651 | 132,077 | - |
| Acquisition of property, plant and equipment | 15 | (15,653,887) | (9,146,439) | (1,030,493) | (186,753) |
| Acquisition of investment property | | (1,596,766) | (4,465) | - | - |
| Proceeds from sale of assets held for sale | | 12,057,188 | - | - | - |
| Acquisition of intangible assets | | - | (55,000) | - | - |
| Investment in term deposits | | (10,125,984) | (2,000,000) | - | - |
| Net cash used in investing activities | | (15,068,404) | (10,915,253) | (898,416) | (186,753) |
| Cash flows from financing activities | | | | | |
| Proceeds from/(payment of) finance lease liabilities | | 63,904 | (62,711) | 63,904 | (62,711) |
| Net cash from/(used in) financing activities | | 63,904 | (62,711) | 63,904 | (62,711) |
| Net increase/(decrease) in cash and cash equivalents | | 2,838,591 | 5,132,933 | (1,708,899) | 1,278,339 |
| Cash and cash equivalents at beginning of year | | 19,100,381 | 13,967,448 | 1,243,270 | (35,069) |
| Cash and cash equivalents at end of year | 9 | 21,938,972 | 19,100,381 | 465,629 | 1,243,270 |

^{*} Refer to Note 30

Notes to the financial statements

For the year ended 31 October 2015

1 REPORTING ENTITY

Bulldogs Rugby League Club Limited (the Company) is a company incorporated and domiciled in Australia. The consolidated financial statements of the Company as at and for the year ended 31 October 2015 comprise the Company and its controlled entity (together referred to as the 'consolidated entity' and individually as 'Group entity').

The Company is a company limited by guarantee and without share capital. In accordance with the Constitution of the Company, every member of the Company undertakes to contribute an amount limited to \$10 per member in the event of the winding up of the Company during the time that he or she is a member or within one year thereafter.

The consolidated entity is a not-for-profit entity and is primarily involved in the operation of registered clubs and the promotion of rugby league.

2 BASIS OF PREPARATION

(a) Statement of compliance

In the opinion of the directors, the consolidated entity and the Company are not publicly accountable. The financial statements of the consolidated entity and the Company are Tier 2 general purpose financial statements which have been prepared in accordance with Australian Accounting Standards - Reduced Disclosure Requirements (AASBRDRs) adopted by the Australian Accounting Standards Board (AASB) and the Corporations Act 2001. These financial statements comply with Australian Accounting Standards - Reduced Disclosure Requirements.

ASIC Class Order 10/654 Inclusion of parent entity financial statements in financial reports has been applied to permit the inclusion of parent entity financial statements in this consolidated financial report.

The financial statements were approved by the Board of Directors on 16th December 2015.

(b) Basis of measurement

These consolidated financial statements have been prepared on the historical cost basis, except for investment property which is measured at fair value.

(c) Functional and presentation currency

These consolidated financial statements are presented in Australian dollars, which is also the Company's functional currency.

(d) Use of estimates and judgements

The preparation of financial statements requires management to make judgements, estimates and assumptions that affect the application of accounting policies and the reported amounts of assets, liabilities, income and expenses. Actual results may differ from these estimates.

Estimates and underlying assumptions are reviewed on an ongoing basis. Revisions to accounting estimates are recognised in the period in which the estimate is revised and in any future periods affected.

Information about assumptions and estimation uncertainties that have a significant risk of resulting in a material adjustment within the next financial year are included in the following notes:

- Note 8 Discontinued operationsNote 12 Investment properties
- Note 15 Property, plant and equipment
- Note 17 Intangible assets
- Note 24 Contingent assets and contingent liabilities erations

Notes to the financial statements

For the year ended 31 October 2015

2 BASIS OF PREPARATION (continued)

(e) Going concern

The financial statements have been prepared on the going concern basis of accounting, which assumes the continuity of normal business activities and the realisation of assets and settlement of liabilities in the ordinary course of business.

The Company has reported a net working capital deficiency of \$910,422 (2014: \$1,158,688). Notwithstanding the above, the directors believe the going concern assumption is appropriate given:

- The Canterbury League Club Limited has committed grant funding for the year ending 31 October 2016 of \$5,150,000;
- In addition to the committed funding above, the Canterbury League Club Limited has undertaken to continue to provide such financial and
 other support as necessary (including grants or loans) to the Company for at least the next twelve months from the date of approval of the
 Company's financial statements for the year ended 31 October 2015 to enable the Company to continue to trade and to meet its financial
 obligations and be able to pay its debts as and when they become due and payable.

After considering the above, the directors consider that the Company will be able to continue to fulfil all obligations as and when they fall due for the foreseeable future, being at least one year from the date of approval of these financial statements, and accordingly, that the Company's financial statements should be prepared on a going concern basis.

3 SIGNIFICANT ACCOUNTING POLICIES

The accounting policies set out below have been applied consistently to all periods presented in these consolidated financial statements, and have been applied consistently by the consolidated entity and the Company.

(a) Basis of consolidation

(i) Subsidiaries

Subsidiaries are entities controlled by the consolidated entity. Control exists when the consolidated entity has the power to govern the financial and operating policies of an entity so as to obtain benefits from its activities. In assessing control, potential voting rights that currently are exercisable are taken into account. The financial statements of subsidiaries are included in the consolidated financial statements from the date that control commences until the date that control ceases. The accounting policies of subsidiaries have been changed when necessary to align them with the policies adopted by the consolidated entity.

(ii) Transactions eliminated on consolidation

Intra-group balances, and any unrealised income and expenses arising from intra-group transactions, are eliminated in preparing the consolidated financial statements.

(iii) Amalgamation reserve

An amalgamation reserve in members' funds is utilised for amalgamations with other registered clubs. The amount presented is equal to the fair value of the net assets of the club acquired. The individual assets and liabilities acquired are presented in the consolidated statement of financial position. This policy is effective for amalgamations occurring after 1 November 2010.

(b) Financial instruments

(i) Non-derivative financial assets

Financial assets are recognised initially on the date at which the consolidated entity becomes a party to the contractual provisions of the instrument.

The consolidated entity derecognises a financial asset when the contractual rights to the cash flows from the asset expire, or it transfers the rights to receive the contractual cash flows on the financial asset in a transaction in which substantially all the risks and rewards of ownership of the financial asset are transferred. Any interest in transferred financial assets that is created or retained by the consolidated entity is recognised as a separate asset or liability.

For the year ended 31 October 2015

The consolidated entity has the following categories of non-derivative financial assets: loans and receivables.

Loans and receivables

Loans and receivables are recognised initially at fair value and subsequently measured at amortised cost using the effective interest method, less any impairment losses (see note 3(h)).

Loans and receivables comprise cash and trade and other receivables and call deposits with maturities greater than three months from the acquisition date that are subject to an insignificant risk of changes in their fair value.

Cash and cash equivalents

Cash and cash equivalents comprise cash balances and call deposits with maturities of three months or less from the acquisition date that are subject to an insignificant risk of changes in their fair value, and are used by the consolidated entity in the management of its short-term commitments.

(ii) Non-derivative financial liabilities

Financial liabilities are recognised initially on the date at which the consolidated entity becomes a party to the contractual provisions of the instrument. The consolidated entity derecognises a financial liability when its contractual obligations are discharged, cancelled or expire.

Financial assets and financial liabilities are offset and the net amount presented in the statement of financial position when, and only when, the consolidated entity has a legal right to offset the amounts and intends either to settle on a net basis or to realise the asset and settle the liability simultaneously.

The consolidated entity has the following categories of non-derivative financial liabilities: other financial liabilities.

Other financial liabilities are recognised initially at fair value plus any directly attributable transaction costs. Subsequent to initial recognition these financial liabilities are measured at amortised cost using the effective interest rate method.

Other financial liabilities comprise bank overdrafts, loans and borrowings and trade and other payables.

Bank overdrafts that are repayable on demand and form an integral part of the consolidated entity's cash management are included as a component of cash and cash equivalents for the purpose of the statement of cash flows.

(c) Property, plant and equipment

(i) Recognition and measurement

Items of property, plant and equipment are measured at cost less accumulated depreciation and accumulated impairment losses.

Cost includes expenditure that is directly attributable to the acquisition of the asset. Purchased software that is integral to the functionality of the related equipment is capitalised as part of that equipment.

When parts of an item of property, plant and equipment have different useful lives, they are accounted for as separate items (major components) of property, plant and equipment.

Any gains and losses on disposal of an item of property, plant and equipment (calculated as the difference between the net proceeds from disposal and the carrying amount of the item) is recognised in profit or loss.

(ii) Subsequent costs

Subsequent expenditure is capitalised only when it is probable that the future economic benefits associated with the expenditure will flow to the consolidated entity. Ongoing repairs and maintenance are expensed as incurred.

For the year ended 31 October 2015

3 SIGNIFICANT ACCOUNTING POLICIES (continued)

(c) Property, plant and equipment (continued)

(iii) Depreciation

Depreciation is calculated over the depreciable amount, which is the cost of an asset, or other amount substituted for cost, less its residual value.

Depreciation is recognised in profit or loss over the estimated useful lives of each part of an item of property, plant and equipment, since this most closely reflects the expected pattern of consumption of the future economic benefits embodied in the asset. Leased assets are depreciated over the shorter of the lease term and their useful lives unless it is reasonably certain that the consolidated entity will obtain ownership by the end of the lease term. Land is not depreciated.

The depreciation methods and estimated depreciation rates for the current and comparative periods are as follows:

| | | Depreciation rates | Depreciation methods |
|---|---|--------------------|----------------------|
| • | Leasehold improvements | 33.30% | Straight line |
| • | Buildings | 2.50% | Straight line |
| • | Furniture and fittings, plant and equipment | 20-30% | Diminishing value |
| • | Poker machines | 20-40% | Diminishing value |
| • | Assets under lease/hire purchase | 25% | Straight line |

Depreciation methods, useful lives and residual values are reviewed at each financial year-end and adjusted if appropriate.

(d) Intangible assets

Poker machine entitlements

Poker machine entitlements have infinite useful lives given they have no expiry date. They are measured at cost less accumulated impairment losses.

Subsequent expenditure is capitalised only when it increases the future economic benefits embodied in the specific asset to which it relates. All other expenditure is recognised in profit or loss as incurred.

(e) Investment property

Investment property is property held either to earn rental income or for capital appreciation or for both, but not for sale in the ordinary course of business, use in the production or supply of goods or services or for administrative purposes. Investment property is measured at cost on initial recognition and subsequently at fair value with any change therein recognised in profit or loss. Cost includes expenditure that is directly attributable to the acquisition of the investment property.

When the use of a property changes such that it is reclassified as property, plant and equipment, its fair value at the date of reclassification becomes its cost for subsequent accounting.

(f) Leased assets

Leases in terms of which the consolidated entity assumes substantially all the risks and rewards of ownership are classified as finance leases. Upon initial recognition the leased asset is measured at an amount equal to the lower of its fair value and the present value of the minimum lease payments. Subsequent to initial recognition, the asset is accounted for in accordance with the accounting policy applicable to that asset.

Other leases are classified as operating leases and the leased assets are not recognised in the consolidated entity's statement of financial position.

(g) Inventories

Inventories are measured at the lower of cost and net realisable value. The cost of inventories is based on the firstin first-out principle, and includes expenditure incurred in acquiring the inventories and other costs incurred in bringing them to their existing location and condition.

Net realisable value is the estimated selling price in the ordinary course of business, less the estimated costs of completion and selling expenses.

For the year ended 31 October 2015

(h) Impairment

(i) Financial assets

A financial asset not carried at fair value through profit or loss is assessed at each reporting date to determine whether there is objective evidence that it is impaired. A financial asset is impaired if objective evidence indicates that a loss event has occurred after the initial recognition of the asset, and that the loss event had a negative effect on the estimated future cash flows of that asset that can be estimated reliably.

Objective evidence that financial assets are impaired can include default or delinquency by a debtor, restructuring of an amount due to the consolidated entity on terms that the consolidated entity would not consider otherwise, indications that a debtor or issuer will enter bankruptcy, economic conditions that correlate with defaults.

The consolidated entity considers evidence of impairment for receivables at both a specific asset and collective level. All individually significant receivables are assessed for specific impairment. All individually significant receivables found not to be specifically impaired are then collectively assessed for any impairment that has been incurred but not yet identified.

An impairment loss in respect of a financial asset measured at amortised cost is calculated as the difference between its carrying amount and the present value of the estimated future cash flows discounted at the asset's original effective interest rate. Losses are recognised in profit or loss and reflected in an allowance account against receivables. Interest on the impaired asset continues to be recognised through the unwinding of the discount. When a subsequent event causes the amount of impairment loss to decrease, the decrease in impairment loss is reversed through profit or loss.

(i) Non-financial assets

The carrying amounts of the consolidated entity's non-financial assets, other than investment property, inventories and deferred tax assets, are reviewed at each reporting date to determine whether there is any indication of impairment. If any such indication exists, then the asset's recoverable amount is estimated. Indefinite live intangible assets are tested annually for impairment.

The recoverable amount of an asset or cash-generating unit is the greater of its fair value less costs to sell and value in use, being the depreciated replacement cost of the asset. For the purpose of impairment testing, assets are grouped together into the smallest group of assets that generates cash inflows from continuing use that are largely independent of the cash inflows of other assets or groups of assets (a "cash-generating unit" or "CGU").

An impairment loss is recognised if the carrying amount of an asset or its CGU exceeds its estimated recoverable amount. Impairment losses are recognised in profit or loss. Impairment losses recognised in respect of CGUs are allocated to reduce the carrying amounts of the other assets in the unit (group of units) on a pro rata basis.

Impairment losses recognised in prior periods are assessed at each reporting date for any indications that the loss has decreased or no longer exists. An impairment loss is reversed if there has been a change in the estimates used to determine the recoverable amount. An impairment loss is reversed only to the extent that the asset's carrying amount does not exceed the carrying amount that would have been determined, net of depreciation or amortisation, if no impairment loss had been recognised.

(i) Non-current assets held for sale

Non-current assets that are expected to be recovered primarily through sale rather than through continuing use are classified as held for sale. Immediately before classification as held for sale, the assets are remeasured in accordance with the consolidated entity's accounting policies. Thereafter generally the assets are measured at the lower of their carrying amount and fair value less cost to sell.

Impairment losses on initial classification as held for sale and subsequent gains or losses on remeasurement are recognised in profit or loss. Gains are not recognised in excess of any cumulative impairment loss.

Once classified as held for sale, intangible assets and property, plant and equipment are not amortised or depreciated.

For the year ended 31 October 2015

3 SIGNIFICANT ACCOUNTING POLICIES (continued)

(j) Employee benefits

(i) Defined contribution plans

A defined contribution plan is a post-employment benefit plan under which an entity pays fixed contributions into a separate entity and will have no legal or constructive obligation to pay further amounts. Obligations for contributions to defined contribution plans are recognised as an employee benefit expense in profit or loss in the periods during which services are rendered by employees.

(ii) Other long-term employee benefits

The consolidated entity's net obligation in respect of long-term employee benefits other than defined benefit plans is the amount of future benefit that employees have earned in return for their service in the current and prior periods plus related on-costs; that benefit is discounted to determine its present value, and the fair value of any related assets is deducted. The discount rate is the yield at the reporting date on government bonds that have maturity dates approximating the terms of the consolidated entity's obligations.

(iii) Short-term benefits

Short-term employee benefit obligations are measured on an undiscounted basis and are expensed as the related service is provided.

(k) Provisions

A provision is recognised if, as a result of a past event, the consolidated entity has a present legal or constructive obligation that can be estimated reliably, and it is probable that an outflow of economic benefits will be required to settle the obligation. Provisions are determined by discounting the expected future cash flows at a pre-tax rate that reflects current market assessments of the time value of money and the risks specific to the liability.

The consolidated entity operates a loyalty program where customers accumulate points for dollars spent. The provision represents the current estimate of future cash outflows that will result from future redemption of unredeemed points as at year end.

Make good provision

In accordance with the consolidated entity's leases of premises, the consolidated entity must restore leased premises to their original condition. Because of the long-term nature of the liability, the greatest uncertainty in estimating the provision is the costs that will ultimately be incurred.

The provision is the best estimate of the present value of the expenditure required to settle the make good obligation at the reporting date, based on current market conditions. Future restoration costs are reviewed annually and any changes are reflected in the present value of the make good provision at the end of the reporting period.

(I) Revenue

Goods sold and services rendered

Revenue from the sale of goods comprises revenue earned from the provision of food, beverage and other goods, and is recognised when the significant risks and rewards of ownership have been transferred to the buyer. Revenue from services rendered comprises revenue from gaming facilities together with other services provided to members and patrons of the consolidated entity, and is recognised through profit or loss when the services are provided. No revenue is recognised if there are significant uncertainties regarding recovery of the consideration due or the reliable measurement of costs incurred or to be incurred, there is risk of return of goods or there is continuing management involvement with the goods.

Commissions

When the consolidated entity acts in the capacity of an agent rather than as the principal in a transaction, the revenue recognised is the net amount of commission made by the consolidated entity.

Grant revenue

Grants are recognised as income when there is reasonable assurance they will be received by the Company and the Company has complied with the conditions associated with the grant.

(m) Lease payments

Payments made under operating leases are recognised in profit or loss on a straight-line basis over the term of the lease. Lease incentives received are recognised as an integral part of the total lease expense, over the term of the lease.

Minimum lease payments made under finance leases are apportioned between the finance expense and the reduction of the outstanding liability. The finance expense is allocated to each period during the lease term so as to produce a constant periodic rate of interest on the remaining balance of the liability.

For the year ended 31 October 2015

(n) Finance income and finance costs

Finance income comprises interest income on cash and cash equivalents. Interest income is recognised as it accrues in profit or loss, using the effective interest method.

Finance costs comprise interest expense on loans and borrowings. Borrowing costs that are not directly attributable to the acquisition, construction or productions of a qualifying asset are recognised in profit or loss using the effective interest method.

(o) Tax

(i) Company

The Company is exempt from income tax under Taxation Ruling 97/22 as the Bulldogs Rugby League Club Limited is regarded as being established for the encouragement of a game and sport.

(ii) Consolidated entity

a) Current tax

Current tax is the expected tax payable or receivable on the taxable income or loss for the year, using tax rates enacted or substantively enacted at the reporting date, and any adjustment to tax payable in respect of previous years.

b) Deferred tax

Deferred tax is recognised in respect of temporary differences between the carrying amounts of assets and liabilities for financial reporting purposes and the amounts used for taxation purposes.

The measurement of deferred tax reflects the tax consequences that could follow the manner in which the consolidated entity expects, at the end of the reporting period, to recover or settle the carrying amount of its assets and liabilities.

Deferred tax is measured at the tax rates that are expected to be applied to temporary differences when they reverse, using tax rates enacted or substantively enacted by the reporting date.

Deferred tax assets and liabilities are offset if there is a legally enforceable right to offset current tax liabilities and assets, and they relate to income taxes levied by the same tax authority on the same taxable entity, or on different tax entities, but they intend to settle current tax liabilities and assets on a net basis or their tax assets and liabilities will be realised simultaneously.

A deferred tax asset is recognised for unused tax losses, tax credits and deductible temporary differences, to the extent that it is probable that future taxable profits will be available against which they can be utilised. Deferred tax assets are reviewed at each reporting date and are reduced to the extent that it is no longer probable that the related tax benefit will be realised.

c) Tax exposure

In determining the amount of current and deferred tax the consolidated entity takes into account the impact of uncertain tax positions and whether additional taxes and interest may be due. This assessment relies on estimates and assumptions and may involve a series of judgements about future events. New information may become available that causes the consolidated entity to change its judgement regarding the adequacy of existing tax liabilities; such changes to tax liabilities will impact tax expense in the period that such a determination is made.

(p) Goods and services tax

Revenue, expenses and assets are recognised net of the amount of goods and services tax (GST), except where the amount of GST incurred is not recoverable from the taxation authority. In these circumstances, the GST is recognised as part of the cost of acquisition of the asset or as part of the expense.

Receivables and payables are stated with the amount of GST included. The net amount of GST recoverable from, or payable to, the Australian Taxation Office (ATO) is included as a current asset or liability in the statement of financial position.

Cash flows are included in the statement of cash flows on a gross basis. The GST components of cash flows arising from investing and financing activities which are recoverable from, or payable to, the ATO are classified as operating cash flows.

For the year ended 31 October 2015

| | Consol | idated | Company | | |
|--|---------------------------|--------------------------|----------------------|------------------------------|--|
| 4 REVENUE | 2015 | 2014 Restated* | 2015 | 2014 | |
| Revenue from catering Redemption of complimentary and discounted food | 6,034,723 (2,312,760) | 5,754,383 (1,388,423) | - | - | |
| Todampuon on compilinoniary and alcocalitica local | 3,721,963 | 4,365,960 | - | - | |
| Revenue from beverages | 5,248,883 | 4,321,574 | - | _ | |
| Redemption of complimentary and discounted drinks | (1,717,683) | (1,459,040) | - | - | |
| | 3,531,200 | 2,862,534 | - | - | |
| Revenue from gaming Loyalty points issued | 77,468,564 (1,002,761) | 71,639,567 (248,819) | - | - | |
| | 76,465,803 | 71,390,748 | - | - | |
| Revenue from fitness centre | 2,075,325 | 2,054,769 | - | 701.051 | |
| Revenue from functions Subscriptions and joining fees | 1,758,974 182,238 | 1,903,696 248,344 | 1,053,074 15,448 | 791,651 11,291 | |
| Sponsorship and corporate hospitality revenue | 6,025,997 | 5,382,277 | 6,125,997 | 5,500,818 | |
| Commissions revenue | 278,779 | 293,791 | - | - | |
| Season tickets and gate receipts | 3,326,397 | 3,014,817 | 3,331,164 | 3,026,870 | |
| Other revenue | 1,152,082 | 1,214,201 | 1,005,500 | 1,069,602 | |
| Grant revenue | 7,809,998 | 7,511,999 | 12,019,998 | 11,981,998 | |
| Merchandise sales and royalties | 1,738,383 | 2,201,031 | 1,739,484 | 2,201,031 | |
| | 108,067,139 | 102,444,167 | 25,290,665 | 24,583,261 | |
| 5 PERSONNEL EXPENSES | 2015 | 2014 | 2015 | 2014 | |
| Wages and salaries | 33,957,698 | 32,405,474 | 14,437,805 | 13,173,279 | |
| Other associated personnel expenses | 3,604,564 | 5,501,993 | 1,611,527 | 1,388,720 | |
| Contributions to defined contribution plans | 6,589,566 | 2,897,435 | 1,123,391 | 978,705 | |
| | 44,151,828 | 40,804,902 | 17,172,723 | 15,540,704 | |
| 6 FINANCE INCOME AND FINANCE COSTS | 2015 | 2014 | 2015 | 2014 | |
| Interest income | 612,069 | 420,227 | 1,413 | 6,385 | |
| Finance income | 612,069 | 420,227 | 1,413 | 6,385 | |
| Interest expense – bank loans | (611) | (191) | (10.000) | (40.000) | |
| Interest expense – others | (12,386) (12,997) | (13,629) (13,820) | (12,386) | (13,629) | |
| Finance costs Net finance income/(loss) recognised in profit or loss | 599,072 | 406,407 | (12,386) (10,973) | (13,629) (7,244) | |
| Not infance income/(1033) recognised in profit of 1035 | J99,012 | 400,407 | (10,313) | (1,244) | |

^{*} Refer to Note 30

For the year ended 31 October 2015

| | Consolid | lated | Company | |
|---|-----------|-----------|---------|------|
| 7 TAX EXPENSE | 2015 | 2014 | 2015 | 2014 |
| Current tax expense | | | | |
| Current year | 1,157,732 | 529,415 | - | - |
| Over provision for prior periods | (121,105) | (182,201) | - | - |
| | 1,036,627 | 347,214 | - | - |
| Deferred tax expense | | | | |
| Origination and reversal of temporary differences | 15,043 | 710,854 | - | - |
| | 15,043 | 710,854 | - | - |
| Total tax expense | 1,051,670 | 1,058,068 | - | - |

Numerical reconciliation between tax expense and pre-tax accounting profit

The Income Tax Assessment Act 1997 (amended) provides that under the concept of mutuality, registered clubs are only liable for income tax on income derived from non-members and from outside entities.

The Bulldogs Rugby League Club Limited is exempt from income tax (see note 3(o)).

The amount set aside for income tax in the statement of comprehensive income has been calculated as follows:

| | Consolidated | | Comp | any |
|--|----------------------------------|---------------------------------|-------------|-------------|
| | 2015 | 2014 | 2015 | 2014 |
| Proportion of net taxable income attributable to non-members | 5,112,019 | 2,903,952 | - | - |
| Add: Other taxable income | 1,709,616 | 1,546,108 | - | |
| | 6,821,635 | 4,450,060 | - | |
| Less: Other deductible expenses | (2,962,530) | (2,685,344) | - | - |
| Net income subject to tax | 3,859,105 | 1,764,716 | - | - |
| Income tax using the Company's statutory income tax rate of 30% (2014: 30%) Movement in deferred tax assets Over provision for prior periods | 1,157,732 15,043 (121,105) | 529,415 710,854 (182,201) | - - - | - - - |
| | 1,051,670 | 1,058,068 | - | - |

For the year ended 31 October 2015

8 DISCOUNTED OPERATIONS

In the prior year an offer of \$6,000,000 was received and accepted by the Company to de-amalgamate Bay Sports Club. The consideration was for the land, buildings, plant, equipment, gaming machine entitlements and employee benefits of the Bay Sports Club, accordingly the assets and liabilities to be transferred on the de-amalgamation had been presented as a disposal group held for sale at 31 October 2014. During the year Bay Sports Club was successfully de-amalgamated and the Company received \$5,000,000 as a first instalment, with the remaining \$1,000,000 to be received in FY16. This has been classified as a receivable in Other Receivables. Furthermore, at 31 October 2014 management had estimated, and recorded against the asset held for sale, costs of disposal of approximately \$500,000 relating to stamp duty and legal fees. These costs were not required to be paid upon the de-amalgamation and as such were reversed during the year as a gain on disposal.

In prior year, the land and buildings at the Earlwood premises had also been held for sale given the Earlwood premises ceased trading in 2014, the club's licence de-activated and all gaming machine entitlements transferred to other premises run by the Company. The Earlwood premises were sold during the year for a total consideration of \$6,570,694 and a net gain of \$179,438, after accounting for the write off of assets located at the Earlwood premises.

| | Consoli | Consolidated | | | |
|---|-------------|--------------------------|--|--|--|
| Results of discontinued operations | 2015 | 2014 | | | |
| Revenue | 2,679,012 | 5,005,231 | | | |
| Expenses | (2,981,235) | (5,645,106) | | | |
| Earnings before depreciation and impairment | (302,223) | (639,875) | | | |
| Depreciation expense | - | (764,180) | | | |
| Impairment expense – Bateau Bay Impairment expense – Earlwood | - | (5,404,157) (762,570) | | | |
| Results from operating activities | (302,223) | (7,570,782) | | | |
| Income tax benefit | 48,565 | 90,689 | | | |
| Results from operating activities, net of tax | (253,658) | (7,480,093) | | | |
| | | | | | |
| Cash flows (used in)/from discontinued operations | 2015 | 2014 | | | |
| Net cash used in operating activities (including impact of internal financing) Net cash used in investing activities | (292,338) | (488,270) (42,277) | | | |
| Net cash flow for the year | (292,338) | (530,547) | | | |
| | | | | | |

| | Consoli | dated | Company | |
|---|------------|------------|-----------|-----------|
| Cash and cash equivalents Bank overdrafts repayable on demand Cash and cash equivalents in the statement of cash flows 10 TRADE AND OTHER RECEIVABLES Current Trade receivables | 2015 | 2014 | 2015 | 2014 |
| Cash at bank and on hand | 22,407,173 | 19,100,381 | 2,572 | 1,243,270 |
| Cash and cash equivalents | 22,407,173 | 19,100,381 | 2,572 | 1,243,270 |
| Bank overdrafts repayable on demand | (468,201) | - | (468,201) | - |
| Cash and cash equivalents in the statement of cash flows | 21,938,972 | 19,100,381 | (465,629) | 1,243,270 |
| 10 TRADE AND OTHER RECEIVABLES | 2015 | 2014 | 2015 | 2014 |
| Current | | | | |
| Trade receivables | 1,359,136 | 411,801 | 295,152 | 651,927 |
| Other receivables | 338,949 | 277,334 | 338,949 | 194,763 |
| Term deposits | 12,125,984 | 2,000,000 | - | - |
| | 13.824.069 | 2,689,135 | 634.101 | 846,690 |

For the year ended 31 October 2015

| | Consolid | Company | | |
|----------------|----------|---------|---------|---------|
| 11 INVENTORIES | 2015 | 2014 | 2015 | 2014 |
| Bar | 301,416 | 314,110 | - | - |
| Bistro | 73,161 | 89,152 | - | - |
| Other | 219,950 | 304,552 | 8,115 | - |
| Merchandise | 230,879 | 126,773 | 230,879 | 126,773 |
| | 825,406 | 834,587 | 238,994 | 126,773 |

| 12 INVESTMENT PROPERTY | Consolic | lated |
|--|-----------|-----------|
| | 2015 | 2014 |
| Balance at 1 November | 6,390,000 | 5,042,973 |
| Acquisitions | 1,596,766 | 4,465 |
| Net gain arising from changes in the fair value of investment properties | - | 1,342,562 |
| | 7,986,766 | 6,390,000 |

Investment property represents the Company's land and building holdings located in Liverpool and Belmore NSW, and is stated at fair value. The determination of fair value has been based on a valuation by an independent valuer (Hymans Assets Management) who hold a recognised and relevant professional qualification and have recent experience in the location and category of the investment properties. The open market value for these properties excluding the acquisition during the year were valued at \$6,390,000 as at September 2014. Management believe these valuations are still relevant and as such the carrying amount of investment properties are not materially different from their fair values at 31 October 2015.

13 ASSETS AND LIABILITIES CLASSIFIED AS HELD FOR SALE

At 31 October 2014, the disposal groups (Bay Sports Club and Earlwood Club) were stated at fair value less costs to sell and comprised the following assets and liabilities. Impairment recognised on each disposal group were allocated on a pro-rata basis across the carrying value of the assets held. The Bay Sports Club was successfully deamalgamated and Earlwood Club successfully sold during the year, refer to Note 8 for further details.

| | | 2014 | |
|---|------------|-----------|------------|
| | Bateau Bay | Earlwood | Total |
| Assets | | | |
| Property, plant and equipment | 3,806,051 | 6,150,000 | 9,956,051 |
| Intangibles | 1,922,357 | - | 1,922,357 |
| Assets classified as held for sale | 5,728,408 | 6,150,000 | 11,878,408 |
| 11.1200 | | | |
| Liabilities | (222.422) | | (222.422) |
| Employee benefits | (228,408) | - | (228,408) |
| Liabilities classified as held for sale | (228,408) | - | (228,408) |
| | | | |
| Net assets attributable to assets classified as held for sale | 5,500,000 | 6,150,000 | 11,650,000 |

For the year ended 31 October 2015

14 TAX ASSETS AND LIABILITIES

Recognised deferred tax assets and liabilities

Deferred tax assets and liabilities are attributable to the following:

| Consolidated | Assets | | Liabili | ties | Net | |
|-------------------------------|-----------|-----------|---------|------|-----------|-----------|
| | 2015 | 2014 | 2015 | 2014 | 2015 | 2014 |
| Property, plant and equipment | 921,439 | 943,816 | - | - | 921,439 | 943,816 |
| Investment property | 388,706 | 388,706 | - | - | 388,706 | 388,706 |
| Employee benefits | 178,680 | 184,373 | - | - | 178,680 | 184,373 |
| Trade and other payables | 65,284 | 59,331 | - | - | 65,284 | 59,331 |
| Provisions | 14,947 | 7,873 | - | - | 14,947 | 7,873 |
| Net tax assets | 1,569,056 | 1,584,099 | - | - | 1,569,056 | 1,584,099 |

| Movement in temporary differences during the year | | Consolidated | |
|---|----------------------------|---------------------------------|----------------------------|
| | Balance 1 November 2013 | Recognised in profit or loss | Balance 31 October 2014 |
| Property, plant and equipment | 1,207,798 | (263,982) | 943,816 |
| Investment property | 792,814 | (404,108) | 388,706 |
| Employee benefits | 62,845 | 121,528 | 184,373 |
| Trade and other payables | 231,496 | (172,165) | 59,331 |
| Provisions | | 7,873 | 7,873 |
| | 2,294,953 | (710,854) | 1,584,099 |
| | Balance 1 November 2014 | Recognised in profit or loss | Balance 31 October 2015 |
| Property, plant and equipment | 943,816 | (22,377) | 921,439 |
| Investment property | 388,706 | 0 | 388,706 |
| Employee benefits | 184,373 | (5,693) | 178,680 |
| Trade and other payables | 59,331 | 5,953 | 65,284 |
| Provisions | 7,873 | 7,074 | 14,947 |
| | 1,584,099 | (15,043) | 1,569,056 |

For the year ended 31 October 2015

15 PROPERTY, PLANT AND EQUIPMENT

Consolidated

| | | | Furniture and fittings, | | Assets under | | |
|-----------------------------|--------------------|------------------------|-------------------------|-------------------|------------------------|------------|-------------|
| | Land and buildings | Leasehold improvements | plant and equipment | Poker machines | lease/hire purchase | Work in | Total |
| Cost | bullulilys | improvements | equipilient | macimies | purchase | progress | iviai |
| Balance at 1 November 2014 | 132,039,610 | 750,164 | 33,296,614 | 22,764,799 | 371,541 | 3,757,512 | 192,980,240 |
| Additions | 36,109 | 344,760 | 1,825,902 | 4,290,018 | 212,397 | 8,941,703 | 15,650,889 |
| Disposals | - | - | (464,927) | (2,987,253) | (183,692) | (783) | (3,636,655) |
| Transfers | 82,375 | - | 14,578 | 52,533 | - | (149,486) | - |
| Balance at 31 October 2015 | 132,158,094 | 1,094,924 | 34,672,167 | 24,120,097 | 400,246 | 12,548,946 | 204,994,474 |
| | | | | | | | |
| Depreciation and impairment | | | | | | | |
| Balance at 1 November 2014 | 40,129,616 | 344,844 | 24,802,228 | 17,018,617 | 153,491 | - | 82,448,796 |
| Depreciation for the year | 2,808,285 | 100,421 | 1,750,453 | 2,765,917 | 37,339 | - | 7,462,415 |
| Disposals | - | - | (173,672) | (2,814,339) | (57,458) | - | (3,045,469) |
| Balance at 31 October 2015 | 42,937,901 | 445,265 | 26,379,009 | 16,970,195 | 133,372 | - | 86,865,742 |
| | | | | | | | |
| Carrying amounts | | | | | | | |
| At 1 November 2014 | 91,909,994 | 405,320 | 8,494,386 | 5,746,182 | 218,050 | 3,757,512 | 110,531,444 |
| At 31 October 2015 | 89,220,193 | 649,659 | 8,293,158 | 7,149,902 | 266,874 | 12,548,946 | 118,128,732 |

Company

| | Leasehold improvements | Furniture and fittings, plant and equipment | Assets under lease/hire purchase | Total |
|-----------------------------|------------------------|--|---|-----------|
| Cost | | | | |
| Balance at 1 November 2014 | 750,164 | 2,418,531 | 371,541 | 3,540,236 |
| Additions | 344,760 | 473,664 | 212,397 | 1,030,821 |
| Disposals | - | (45,404) | (183,692) | (229,096) |
| Balance at 31 October 2015 | 1,094,924 | 2,846,791 | 400,246 | 4,341,961 |
| Depreciation and impairment | | | | |
| Balance at 1 November 2014 | 344,844 | 1,484,994 | 153,490 | 1,983,328 |
| Depreciation for the year | 100,421 | 191,486 | 37,339 | 329,246 |
| Disposals | - | - | (57,458) | (57,458) |
| Balance at 31 October 2015 | 445,265 | 1,676,480 | 133,371 | 2,255,116 |
| Carrying amounts | | | | |
| At 1 November 2014 | 405,320 | 933,537 | 218,051 | 1,556,908 |
| At 31 October 2015 | 649,659 | 1,170,311 | 266,875 | 2,086,845 |

For the year ended 31 October 2015

15 PROPERTY, PLANT AND EQUIPMENT (Continued)

Valuation of land and buildings

The latest independent valuations of the consolidated entity's land and buildings, carried out in October 2014 by Hymans Assets Management

on the basis of open market value for existing use, resulted in a valuation of land and buildings of \$104,685,000. Any additions or transfers since the valuations are expected to be reflected in an equivalent increase in the recoverable amount of the consolidated entity's land and buildings.

Motor vehicles under finance lease

The consolidated entity leases motor vehicles under a number of finance leases. At the end of each of the finance lease term the consolidated entity has the option to purchase the equipment at a beneficial price. At 31 October 2015, the net carrying amount of leased motor vehicles was \$247,261 (2014: \$210,903). The leased equipment secures lease obligations (see note 20).

16 CORE AND NON-CORE PROPERTIES

Pursuant to Section 41J of the Registered Clubs Amendment Act 2006, the consolidated entity defines property as follows:

| | Consoli | dated |
|-----------------------|------------|-------------|
| | 2015 | 2014 |
| Core property | 88,234,610 | 90,944,610 |
| Non-core property | 8,972,347 | 17,044,080 |
| Balance at 31 October | 97,206,957 | 107,988,690 |

Core properties are located at: 26 Bridge Road, Belmore, NSW 26 Quigg Street, Lakemba, NSW 12 Persic Street, Belfield NSW

Non-core properties are located at:

5 Bias Avenue, Bateau Bay, NSW (De-amalgamated during 2015) 7 Kitchener Avenue, Earlwood, NSW (Sold during 2015) 32 Fricourt Avenue, Earlwood, NSW (Sold during 2015)

82 Memorial Avenue, Liverpool, NSW 84 Memorial Avenue, Liverpool, NSW 70 Bridge Road, Belmore, NSW 64 Bridge Road, Belmore, NSW 376 Burwood Road, Belmore, NSW 4 York Street, Belmore, NSW 28 Gladstone Street, Belmore, NSW

| 17 INTANGIBLE ASSETS | | Consolidated | | | | |
|------------------------------------|-------------------------------|-------------------------|-----------|--|--|--|
| | Poker machine entitlements | Rights to a domain name | Total | | | |
| Cost Balance as at 1 November 2014 | 4.309.500 | 8.182 | 4.317.682 | | | |
| Ralance as at 31 October 2015 | 4.309.500 | 8.182 | 4.317.682 | | | |

For the year ended 31 October 2015

| 18 TRADE AND OTHER PAYABLES | Consolidated | | Consolidated | | Company | |
|-------------------------------------|--------------|-----------|--------------|-----------|---------|--|
| | 2015 | 2014 | 2015 | 2014 | | |
| Current | | | | | | |
| Trade payables | 4,233,617 | 2,259,836 | 76,277 | 140,617 | | |
| Other payables and accrued expenses | 5,702,453 | 6,102,376 | 568,132 | 1,802,381 | | |
| Income received in advance | 1,013,205 | 1,522,526 | 646,028 | 1,223,300 | | |
| | 10,949,275 | 9,884,738 | 1,290,437 | 3,166,298 | | |

In 2014, included in other payables and accrued expenses were amounts accrued in relation to the occupancy of the Belmore Sports Ground consistent with the terms of a lease agreement with Canterbury City Council which at 31 October 2014 was yet to be agreed and executed. In 2015, the lease agreement was agreed and executed and the amounts accrued in prior periods were not required to be paid. Accordingly, the accrual was reversed out to Other Income in the statement of profit or loss and other comprehensive income at 31 October 2015.

| 19 PROVISIONS | Consolidated | | Consolidated Company | | any |
|--|--------------|---------|----------------------|---------|-----|
| | 2015 | 2014 | 2015 | 2014 | |
| Current | | | | | |
| Loyalty points | 216,253 | - | - | - | |
| | 216,253 | - | - | - | |
| Current | | | | | |
| Loyalty points | - | 111,203 | - | - | |
| Make good provision | 2,000 | 2,000 | 2,000 | 2,000 | |
| | 2,000 | 113,203 | 2,000 | 2,000 | |
| 20 LOANS AND BORROWINGS | | | | | |
| Current | | | | | |
| Current portion of finance lease liabilities | 47,324 | 58,612 | 47,324 | 58,612 | |
| | 47,324 | 58,612 | 47,324 | 58,612 | |
| Non-current | | | | | |
| Current portion of finance lease liabilities | 194,448 | 119,256 | 194,448 | 119,256 | |
| | 194,448 | 119,256 | 194,448 | 119,256 | |

Finance lease liabilities

Finance lease liabilities of the consolidated entity and the Company are payable as follows:

| Future minimum lease payments | Consolidated | | Company | |
|-------------------------------|--------------|---------|---------|---------|
| ,., | 2015 | 2014 | 2015 | 2014 |
| Less than one year | 58,594 | 66,893 | 58,594 | 66,893 |
| Between one and five years | 208,359 | 122,749 | 208,359 | 122,749 |
| | 266,953 | 189,642 | 266,953 | 189,642 |

For the year ended 31 October 2015

21 EMPLOYEE BENEFITS

| | 2015 | 2014 | 2015 | 2014 |
|----------------------------------|-----------|-----------|---------|---------|
| Current | | | | |
| Liability for long service leave | 1,309,335 | 1,341,921 | - | 57,354 |
| Liability for annual leave | 1,290,108 | 1,236,688 | 227,713 | 227,030 |
| | 2,599,443 | 2,578,609 | 227,713 | 284,384 |
| | | | | |
| Non-current | | | | |
| Liability for long service leave | 299,922 | 354,718 | 86,601 | 44,755 |

22 OPERATING LEASES

Leases as lessee

At the end of the reporting period, the future minimum lease payments under non-cancellable operating leases are payable as follows:

| | Consolid | Consolidated | | any |
|----------------------------|-----------|--------------|-----------|--------|
| | 2015 | 2014 | 2015 | 2014 |
| Less than one year | 97,055 | 74,020 | 79,091 | 10,591 |
| Between one and five years | 316,838 | 84,008 | 287,628 | 13,628 |
| More than five years | 1,027,500 | - | 1,027,500 | - |
| | 1,441,393 | 158,028 | 1,394,219 | 24,218 |

Leases as lessor

Canterbury League Club Limited, a controlled entity of the Company, leases out its investment property held under operating leases (see note 12). Furthermore, during the year the Company entered into a sub lease agreement for the Belmore Sports Ground. The future minimum lease payments under non-cancellable leases are as follows:

| | Consolid | Consolidated | | any |
|----------------------------|----------|--------------|---------|------|
| | 2015 | 2014 | 2015 | 2014 |
| Less than one year | 284,583 | 323,000 | 10,000 | - |
| Between one and five years | 62,500 | 297,083 | 40,000 | - |
| More than five years | 150,000 | - | 150,000 | - |
| | 497,083 | 620,083 | 200,000 | - |

23 COMMITMENTS

| Employee compensation commitments Key management personnel | Consoli | dated | Comp | oany |
|--|--------------------------|--------------------------|--------------------------|--------------------------|
| Commitments under non-cancellable employment contracts not provided for in the financial statements and payable: | 2015 | 2014 | 2015 | 2014 |
| Within one year | 400,000 | 400,000 | 400,000 | 400,000 |
| One year or later and no later than five years | - | 400,000 | - | 400,000 |
| | 400,000 | 800,000 | 400,000 | 800,000 |
| Other employees Commitments under non-cancellable employment contracts not provided for in the financial statements and payable: Within one year One year or later and no later than five years | 12,657,249 13,459,650 | 11,324,646 18,264,832 | 12,657,249 13,459,650 | 11,324,646 18,264,832 |
| | 26,116,899 | 29,589,478 | 26,116,899 | 29,589,478 |
| Purchase of poker machines Amount due on settlement of poker machines | | | · | |
| Within one year | 742,000 | 1,092,669 | - | - |

For the year ended 31 October 2015

| 23 COMMITMENTS (continued) | Consolidated | | Consolidated Comp | | Consolidated Company | |
|--|--------------|-----------|-------------------|------|----------------------|--|
| Purchase of investment property Amount due on settlement of investment property | 2015 | 2014 | 2015 | 2014 | | |
| Within one year | 847,275 | - | - | - | | |
| Capital works | | | | | | |
| Construction works contracted for but not yet completed | 67,745,794 | 7,077,092 | - | - | | |

24 CONTINGENT ASSETS AND CONTINGENT LIABILITIES

The directors are of the opinion that provisions are not required in respect of these matters, as it is not probable that a future sacrifice of economic benefits will be required or the amount is not capable of reliable measurement.

| | Consolic | lated | Com | pany |
|---|-----------|-----------|------|------|
| Contingent liabilities not considered remote Guarantee | 2015 | 2014 | 2015 | 2014 |
| (i) Bank performance guarantees | 210,300 | 210,300 | - | - |
| (ii) Canterbury League Club Limited has provided a bank | | | | |
| guarantee to the Company's financiers | 1,500,000 | 1,500,000 | - | - |

25 RELATED PARTIES

Key management personnel compensation

Amounts paid to non-executive directors during the year were as follows:

| | Consolidated | | Company | |
|---|--------------|---------|---------|---------|
| | 2015 | 2014 | 2015 | 2014 |
| Director honorariums and other related expenses | 369,348 | 549,088 | 142,236 | 154,630 |

The key management personnel compensation included in 'personnel expenses' (see note 5) are as follows:

| | Consolidated | | Company | |
|--|--------------|-----------|---------|---------|
| | 2015 | 2014 | 2015 | 2014 |
| Short-term and long-term employee benefits and | | | | |
| termination payments | 1,576,785 | 1,492,977 | 402,103 | 402,545 |

Key management personnel and director transactions

From time to time directors of the consolidated entities may purchase goods from the consolidated entities or participate in the consolidated entity's activities. These purchases and participations are on the same terms and conditions as those entered into by other employees or members of the consolidated entity and are trivial or domestic in nature.

The aggregate amounts recognised during the year relating to key management personnel were as follows:

- a) During the 2015 financial year Stewarts Gentlemens Outfitters Pty Limited, a company associated with Arthur Coorey supplied uniforms with total cost amounting to \$30,828 (2014: \$25,468) to Canterbury League Club Limited and \$40,900 (2014: \$12,824) to Bulldogs Rugby League Club Limited, both transactions were under normal commercial terms and conditions.
- b) During the 2015 financial year, an entity in which Mr Raymond Dib has financial interests, provided insurance services to Bulldogs Rugby League Club Limited in the amount of \$61,070 (2014: \$40,179) being the cost of insurance premiums paid and brokerage fees. In 2014, the controlled entity paid \$49,920 in relation to insurance brokerage services, however no amounts were paid or accrued during the year relating to FY15. These transactions were under normal commercial terms and conditions.

For the year ended 31 October 2015

25 RELATED PROPERTIES (continued)

- c) During the 2015 financial year, the Company paid \$29,500 to Anthony Elias for the purchase of a motor vehicle. This transaction was under normal commercial terms and conditions.
- d) During the year Clayton Utz (legal firm) provided legal advice to both Canterbury League Club Limited and Bulldogs Rugby League Club Limited. One of the Partners at Clayton Utz is Peter McMahon (Director). Another Partner at Clayton Utz provided the legal advice to Canterbury League Club Limited for the total amount of \$164,249 (2014: \$26,277) and Bulldogs Rugby League Club Limited for the total amount of \$4,662 (2014: \$50,320). These transactions were under normal commercial terms and conditions.
- e) In 2014, the Company paid \$98,249 and the controlled entity paid \$625 for computer supplies to Leading Edge Telecoms, for which Stephen Mortimer was an ambassador. During 2015 Stephen Mortimer ceased to be an ambassador of Leading Edge Telecoms, and for the period during the year which he was an ambassador the Company paid \$34,743 for telecommunication and information technology services.

Transactions with the controlled entity - Canterbury League Club Limited

The Company had the following transactions with its controlled entity:

- a) Grants amounting to \$4,000,000 (2014: \$4,310,000) were received from the controlled entity. Furthermore, \$210,000 (2014: \$190,000) was received from the controlled entity through the ClubGRANTS Scheme for player rep levies and the referees association.
- b) An amount of \$100,000 (2014: \$100,000) was received as corporate hospitality from the controlled entity.
- c) During the year the controlled entity purchased \$240,000 worth of memorabilia from the Company.
- d) An amount of \$300,000 (2014: \$300,000) was paid by the controlled entity to certain players of the Company pursuant to permissible arrangements under the NRL Salary Cap regulations.
- e) Certain players of the Company have paid rent amounting to \$42,596 (2014: \$42,855) to the controlled entity. All transactions have been executed at commercial rates. Furthermore, additional property was provided to certain junior players by the controlled entity free of charge.
- f) The Company operates a Teamstore in a property owned by Canterbury League Club Limited located at Burwood Road, Belmore. Total rent paid to the controlled entity for the year amounts to \$52,000 (2014: \$17,000).
- g) During the 2015 financial year, the Company reimbursed the controlled entity for costs incurred for fit-outs in the Team Store amounting to \$95,000.
- h) At year end, an amount of \$2,733 (2014: \$54,293) was payable to the controlling entity and no amount was receivable from the controlling entity (2014: \$310,000).
- *i)* There have been other transactions between the Bulldogs Rugby League Club Limited and the Canterbury League Club Limited, such as purchases of merchandise and game tickets. All transactions have been executed at commercial rates.

| 26 GROUP ENTITIES | Country of incorporation | Controlling interest | |
|--|--------------------------|----------------------|------|
| | | 2015 | 2014 |
| Parent entity Bulldogs Rugby League Club Limited | Australia | | |
| Controlled entity Canterbury League Club Limited | Australia | 100% | 100% |

For the year ended 31 October 2015

27 FAIR VALUE MEASUREMENT RECOGNISED IN THE STATEMENT OF FINANCIAL POSITION

The fair value measurement disclosures use a three-tier value hierarchy that reflects the significance of the inputs used in measuring fair values. The fair value hierarchy is comprised of the following levels:

- Level 1 fair values measured using quoted prices (unadjusted) in active markets for identical instruments;
- Level 2 fair values measured using directly (i.e. as prices) or indirectly (i.e. derived from prices) observable inputs, other than
 quoted prices included in Level 1; and
- Level 3 fair values measured using inputs that are not based on observable market data (unobservable inputs).

The fair value of investment property was determined by external, independent property valuers, having appropriate recognised professional qualifications and recent experience in the location and category of the property being valued. The fair value measurement for all of the investment properties has been categorised as a Level 2 fair value given the valuation methodology used by the valuer is the direct comparison approach.

28 EVENTS AFTER THE REPORTING PERIOD

There have been no events subsequent to reporting date which would have a material effect on the Company's and the consolidated entity's financial statements at 31 October 2015.

29 ECONOMIC DEPENDENCY

The Bulldogs Rugby League Club Limited is dependent on financial support provided by the Canterbury League Club Limited. Canterbury League Club Limited has committed grant funding for the year ending 31 October 2016 of \$5,150,000.

30 RESTATEMENT

During the 31 October 2014 financial year the Consolidated entity changed the method of accounting for loyalty points and complimentary and discounted food and drinks in the general ledger. This has resulted in a restatement being made between various line items in the statement of profit and loss and other comprehensive income for the year ended 31 October 2014. The restatement has no impact on the results from operating activities or profit for the year.

The following table summarises the financial statement lines affected by the restatement.

| | Consolidated | | | |
|--|---------------------|--------------------|------------------|--|
| 31 October 2014 | Previously reported | 2014 adjustment | 2014 restated | |
| Statements of profit and loss and other comprehensive income | | | | |
| Revenue | 105,540,449 | (3,096,282) | 102,444,167 | |
| Materials and consumables used | (6,048,696) | 913,076 | (5,135,620) | |
| Members' amenities expense | (5,656,112) | 2,183,206 | (3,472,906) | |
| Results from operating activities | 9,574,759 | - | 9,574,759 | |
| Profit for the year | 1,443,005 | - | 1,443,005 | |
| Statements of cash flows | | | | |
| Cash receipts from customers | 121,628,464 | (3,096,282) | 118,532,182 | |
| Cash paid to suppliers and employees | (105,369,257) | 3,096,282 | (102,272,975) | |
| Net cash from operating activities | 16,110,897 | - | 16,110,897 | |
| Revenue (Note 4) | | | | |
| Redemption of complimentary and discounted food | - | (1,388,423) | (1,388,423) | |
| Redemption of complimentary and discounted drinks | - | (1,459,040) | (1,459,040) | |
| Loyalty points issued | - | (248,819) | (248,819) | |
| Total revenue | 105,540,449 | (3,096,282) | 102,444,167 | |

Directors' declaration

In the opinion of the directors of Bulldogs Rugby League Club Limited (the Company):

- (a) the consolidated entity and the Company are not publicly accountable;
- (b) the financial statements and notes that are set out on pages 71-89, are in accordance with the Corporations Act 2001, including;
 - (i) giving a true and fair view of the Company's and the consolidated entity's financial position as at 31 October 2015 and of their performance for the financial year ended on that date; and
 - (ii) complying with Australian Accounting Standards Reduced Disclosure Regime and the Corporations Regulations 2001; and
- (c) there are reasonable grounds to believe that the Company will be able to pay its debts as and wen they become due and payable.

Signed in accordance with a resolution of directors.

Raymond Dib Chairman

Dated at Belmore this 16th day of December 2015.

Independent auditor's report

Independent auditor's report to the members of Bulldogs Rugby League Club Limited

Report on the financial report

We have audited the accompanying financial report of Bulldogs Rugby League Club Limited (the Company), which comprises the statements of financial position as at 31 October 2015, and statements of profit or loss and other comprehensive income, statements of changes in equity and statements of cash flows for the year ended on that date, notes 1 to 30 comprising a summary of significant accounting policies and other explanatory information and the directors' declaration of the Company and the Group comprising the Company and the entities it controlled at the year's end or from time to time during the financial year.

Director's responsibility for the financial report

The directors of the Company are responsible for the preparation of the financial report that gives a true and fair view in accordance with Australian Accounting Standards – Reduced Disclosure Requirements and the *Corporations Act 2001* and for such internal control as the directors determine is necessary to enable the preparation of the financial report that is free from material misstatement whether due to fraud or error.

Auditor's responsibility

Our responsibility is to express an opinion on the financial report based on our audit. We conducted our audit in accordance with Australian Auditing Standards. These Auditing Standards require that we comply with relevant ethical requirements relating to audit engagements and plan and perform the audit to obtain reasonable assurance whether the financial report is free from material misstatement.

An audit involves performing procedures to obtain audit evidence about the amounts and disclosures in the financial report. The procedures selected depend on the auditor's judgement, including the assessment of the risks of material misstatement of the financial report, whether due to fraud or error. In making those risk assessments, the auditor considers internal control relevant to the entity's preparation of the financial report that gives a true and fair view in order to design audit procedures that are appropriate in the circumstances, but not for the purpose of expressing an opinion on the effectiveness of the entity's internal control. An audit also includes evaluating the appropriateness of accounting policies used and the reasonableness of accounting estimates made by the directors, as well as evaluating the overall presentation of the financial report.

We performed the procedures to assess whether in all material respects the financial report presents fairly, in accordance with the *Corporations Act 2001* and Australian Accounting Standards – Reduced Disclosure Requirements, a true and fair view which is consistent with our understanding of the Company's and the Group's financial position and of their performance.

We believe that the audit evidence we have obtained is sufficient and appropriate to provide a basis for our audit opinion.

Independence

In conducting our audit, we have complied with the independence requirements of the Corporations Act 2001.

Auditor's opinion

In our opinion the financial report of Bulldogs Rugby League Club Limited is in accordance with the Corporations Act 2001, including;

- (a) giving a true and fair view of the Company's and the Group's financial position as at 31 October 2015 and of their performance for the year ended on that date; and
- (b) complying with Australian Accounting Standards Reduced Disclosure Requirements and the Corporations Regulations 2001.

Cameron Roan Partner

Sydney 16th December 2015







Minutes of the 80th Annual General Meeting

Minutes of the 80th Annual General Meeting of the Bulldogs Rugby League Club Limited held on Sunday, 8th February 2015 at the Canterbury League Club.

OPENING REMARKS

Chairman, Mr Ray Dib welcomed all to the 2015 Annual General Meeting of the Football Club and declared the meeting open at 10:07am.

Mr Dib introduced the official table:

Mr. Vince Costa (Chief Financial Officer)

Mr. John Carmody (Solicitor)

Ms Raelene Castle ONZM (Chief Executive Officer)

Mr Ray Dib (Chairman)

Dr George Peponis OAM (Canterbury League Club Chairman)

Mr Arthur Coorey (Canterbury League Club Deputy Chairman and Football Club Director)

Mr Dib acknowledged the Football Club Directors present; Mr Anthony Elias, Mr Andrew Farrar, Mr Steve Mortimer OAM and Mr Anter Isaac and also the Canterbury League Club Directors; Mr George Coorey and Mr Barry Ward.

Mr Dib wished to acknowledge other special guests: All Football Club Life Members, Cameron Roan (KPMG), David Brace (CEO - Canterbury League Club), Des Hasler (Head Coach) and Mr Tony Burke, MP (Club Patron).

Apologies:

Mr Peter Mc Mahon (Football Club Director)

Mr Peter Williamson

Ms Barbara Moran

Mr Anthony Samuel

Mr Michael Rowe

Mr David Hudson

Mr Rob Nassis

Vale:

Mr Steve Zaccaria

Mr Neville Charlton

Mr Dave Kerrigan

Mr Bob Hunt

Mr Graham Herring

Mr Greg Mackey

Mr Ryan Tandy

Mr Kevin Dawes

Mr Dib requested all to stand and observe a minute silence in respect to those who have passed.

AGENDA ITEM #1: MINUTES OF PREVIOUS GENERAL MEETING

 \mbox{Mr} Dib proposed a motion to table the minutes from the 79th annual general meeting.

Moved: George Coorey

Seconded: Bill Diakos

CARRIED

Mr Dib proposed a motion to approve the minutes from the 79th annual general meeting as a true and accurate record.

Moved: Gabi Dagar Seconded: Harry Murray

CARRIED

AGENDA ITEM #2: FINANCIAL STATEMENTS

Mr Dib proposed a motion to table the Financial Report, Director's Report and Auditor's Report

Moved: Michael Raptis Seconded: Adrian Turner

CARRIED

Mr Dib proposed a motion to adopt the Financial Report, Director's Report and Auditor's Report for the financial year ending 31 October 2014 be adopted.

Moved: George Coorey Seconded: Michael Raptis

CARRIED

AGENDA ITEM #3: ANNUAL REPORT

Mr Dib proposed a motion to table the 2014 Annual Report Moved: Bill Diakos Seconded: Gabi Dagar

CARRIED

Mr Dib then spoke to a number of areas highlighted in the Annual Report.

- Mr Dib paid particular mention to the Club's Members and Fans.
- Mr Dib congratulated Chief Executive, Ms Raelene Castle, on being named as an Officer of the New Zealand Order of Merit.
- Mr Dib thanked departing Captain, Michael Ennis, for his service to the Club and wished him and his family well in their future endeavours
- Mr thanked the Canterbury League Club for their continued support.

Mr Dib proposed a motion to table the 2014 Annual Report.

Moved: Adrian Turner Seconded: Laurel Coorey

CARRIED

AGENDA ITEM #4: AUDITORS

Mr Dib stated that KPMG continues in office as the Club's Auditors in accordance with the provisions of the Corporations Act.

AGENDA ITEM #5: CHIEF EXECUTIVE PRESENTATION OF THE BULLDOGS STRATEGIC PLAN

Mr Dib welcomed Ms Castle to the podium for a Chief Executive update.

Ms Castle highlighted the following key business updates

- Sponsorship revenue has increased in 2014.
- Membership research conducted by the club in 2014 lead to price changes for the 2015 membership packages. The price changes along with the 'Born & Bred' campaign have been well received.
- Broadcast: Based on TV viewership, The Bulldogs are the highest rated club in the NRL with over 25m people viewing the Bulldogs games in 2014.

Ms Castle then presented the new club strategic plan.

AGENDA #6: HEAD COACH PRESENTATION

Ms Castle welcomed Head Coach, Mr Des Hasler to the podium.

Mr Hasler expressed that the Club should be extremely proud of its effort during the 2014 season.

Mr Hasler noted that the new recruits for 2015 pose enormous potential and is excited about the season with them.

Mr Dib then welcomed Recruitment Manager, Noel Cleal.

Mr Cleal then introduced the new recruits to the club for 2015.

NRL: Matt Frawley, Brett Morris, Jarrod McInally, Michael Lichaa, Curtis Rona, Antonio Kaufusi

NYC: Gillespie Fa'i, Reuben Rennie, Jamel Hunt, Joe Burchell, Chris Cunningham, William Raea

Steve Turner then interviewed a number of the new recruits:

- Brett Morris spoke about the move from the Dragons
- Michael Lichaa spoke about the step up from NYC to NRL and the training intensity at the Bulldogs
- Antonio Kaufusi spoke about returning to the NRL after playing in the UK Super League
- Curtis Rona spoke about a desire to play frequently in the First Grade and the climate change between North Queensland and Sydney

AGENDA #7: 80TH ANNIVERSARY PLANS

Ms Castle addressed the meeting to detail events throughout the year to celebrate the Club's 80th Anniversary.

Ms Castle unveiled the Heritage Jersey to be worn by the NRL team during Round 20 ν Sharks at Belmore Sports Ground.

AGENDA ITEM #8: GENERAL BUSINESS

Mr Dib brought forward a topic for discussion relating to Football Club Memberships. Mr Dib proposed that any new Football Club members would pay an increased annual fee of \$40 which would include a Passionate Pledge Membership. For those who already hold a season membership this would not apply. All current members would be 'grandfathered' and only pay the current \$15 annual fee as required.

Ashley Collins #442

 In support of the proposal. Question if the current season members would be then made Football Club Members. Mr Dib duly noted and answered that no, that would not be the case.

Jack Austin #109

 In support of the proposal. Suggested that the Club should be working closely with schools to gain younger members.

Mr Dib requested a show of hands for those in support of the discussed proposal to make each Football Club Member a Passionate Pledge season member at a minimum

- Majority in favour

Ms Castle addressed a question that was sent to her in advance of the meeting. The question was in relation to the player's uniform and expressed a desire for their boots to match the uniform.

- Ms Castle duly noted and explained that boots are considered 'tools of trade' and cannot be dictated by the Club.

Robert Simpson #377

Mr Simpson expressed disappointment in our NYC team and NSW Cup performance in the 2014 season.

- Mr Dib duly noted. Mr Dib also detailed that the work the recruitment team and the High Performance Unit is doing will correct this in coming seasons.

Mr Simpson raised a question about a media report that the Club had been fined \$20k for running on late to the field at the 2014 Grand Final.

- Ms Castle detailed that this was indeed true. The Club put together a significant submission to the NRL as to the reasons for this. The NRL subsequently reduced the fine to \$15k. The Club has since requested that the \$15k is paid to charity, White Ribbon.

Mr Dib added that the Board did not accept the fine and requested that he write a letter to ARLC Chair, John Grant and the ARL Commissioners detailing the concerns held by the Board. This letter was not received favourably and is up for further discussion at Board level.

Ian Camlett #58

Mr Camlett expressed disappointment at the 2014 Grand Final atmosphere and detailed that the game was run as if it was a South Sydney home game.

- Mr Dib duly noted and updated that RC has sent feedback to the NRL about these concerns.

Luke Brailey #597

Mr Brailey congratulated the Chairman, Board and management on its efforts to bring two NRL games back to Belmore for the 2015 season.

- Mr Dib duly noted and thanked Mr Brailey.

Brian McNally #291

Mr McNally would like to note the recent passing of two long term Football Club Members, Mr Robert Allan Hunt and Mr Kevin James McEvoy.

- Mr Dib thanked and duly noted.



Mr Ray Dib - Chairman

List of Voting Football Club Members 2015

Andre Abdow Buddy Abouharb Anthony Abouharb Saide Ábou-sleimon Glenn Adams Anwar Adhami John William Agland John Alam Elena Albanakis David Aldridge Christine Aldridge George Alexis Carmela Alexis Emmanuel Alfieris Mohamed Ali Keith Allen Gary Sidney Allen Jack Amond Charles John Anderson Chris Anderson Lynne Maree Anderson Franco Andreacchio Joan Andrews Dennis Andriopoulos Peter Antonopoulos Paul Aoun Jack Aoun Richard Appleyard Kim Archer Paul Archer Frank Arena Nick Arhontakis Karl D L Arkins Theo Armenis Anthony John Armstrong Christopher Paul Arnold Samuel Christopher Arnold Paul Arraj Dennis Arvanitakis Khal Asfour Gregory Mark Aspinall Charlie Assaf Dale Conrad Atkins John Harold Austin Phillin Auswild Trevor Auswild Tony Ayoub Sharbel Ayoub Fred Ayoub Anthony B. Ayshford Paul Edwin Azzopardi Peter Bader Matt Baker George Bakhos Robert Bakhos Alessandro Balbi John Ballesty George Peter Barakat Mark Baranowski Dominic Brendan Barry Terry Barry-James Dimitrios Basetas David Basha Bob Baxter Irene Beaven Michael Thomas Beck Chris Beck Roy George Beckman Gavin Beecroft Montague Victor Beecroft Carmen Belfiore Tony Belfiore Spiro Bellas Barbara Anne Bellenger Gregory Bellenger Matthew Betsey Brian J Beynon John Bhuruth John Bily Wally Bitar William Bitar Joan Blake Robert Blake Gordon Bobbin Gary Boghossian Steven Brian Bogie Robert Ronett John Borello Vivien Bortone Andrew Charles Boulos Anthony Boulos Stephen Boulos

George Bousamra

Saree Boutros

Samir Boutros **David Bowmar** David Boyle David Brace David Brackenreg Craig F. Brennan Scott C Brennan Gordon Graham Brian Adam Brideson Larry Britton Lionel Hubert Brown Col Brown John Joseph Brown Robert Brow Tim Browne Daniel Timothy Buckley Lucy Burgmann Anthony Burke Paul Burke Tony Burke June Burnes Deborah Burnett Jonathan Burnett Matthew Burnett Kenneth Byass Mark Byrnes Peter B. Byron James Arthur Calver Ian Camlett Nathan Camlett Gary Thomas Campbell Gwen Campbell Cosimo Carbone Garry John Carden John Carmody Victor Carnuccio James Carnuccio John Daniel Carolan Edward Francis Carolan, O.A.M Karen Carroll Matthew Carroll William Noel Cars Paul Matthew Carter Peter Cassilles Carson Darren Castle Raelene Castle Steven Cataldi David Caulfield Joe Cautela Adam Cawle Eddy Chahine Joseph Chahine Roland Chahoud Anthony Chalhoub Annis Chalhoub Joe Challita Omar Chami Lynne Channells Leonard Channells Phillip Charlton Tony Charlton Claude Chasle Andrew Chasle Flias Chebl Sherman Cheung John Chidiac Jason Paul Chin Napoleon Christopoulos Gail Clark Harold Clark Robert Clarke Ross Michael Cleary William Ronald Clements Ken Clendinning Malcolm Clift Kenneth Albert Clifton Brendan Clifton Barry Clunas John Coates Andrew Cochrane Sandra Coleman Allan John Collings Judith Collins John Collins Ashley Lance Collins

Steven Commiss

Joe Commisso

Patricia Cook Natalie Cook

Lesley Cook

Dave Cooper

Gregory A. Cook

Ian Malcolm Cook

Christopher Lee Cook

Arthur Coorey George Coorey Vincent John Coorey Laurel Coorey Christopher Coorey John Coorey Ian Coorey Tony Coorey Susan Coorey Anthony Coorey Linda Coorey Joseph J. G. Coorey Elias Coorey Richard Coorey Dale Corliss Neville Lawrence Corrie Kylie Cosandey Vince Costa William John Cowley Clint Crofts Frank Crumpton John Patrick Cullen Grea Cullen Gahi Daghei Danny Daher Armando D'Amico George Danas Jason Daniel Keith Darley Peter Davies Geoffrey David Davis Ronald William Davis Walter Frederick Dawes Gregory Jack De Vries Con Dedes Charlie Deeb Vito Defrancesco Adam DeGiorgio Bill Diakos Helen Diakos Bill Diakoumis Ray Dib Georgette Dib David Dib Nathan Dib Karli Dib Richard Dib Mounira Dib Fayez Dib Ciro Diiorio Nicholas Dimas Jim Dimas Chris Dimou Jim Dinis Elias Dinoris Nick Dionisopoulos George Dionisopoulos Lawrence Bernard Dodds Christopher Dodds Paul Joseph Donachie Thomas Henry Doone Robert Doueihi Spiro Doukas Con Doumbos Youssef Doumit Norm Doumit Paul Joseph Doyle James Drahalivas Raymond Drury Clayton Drury Robert John Francis Dubois Frank Dubois Robert Francis Dubois Snr. Brian John Duffy Jack Dummett Paul Anthony Dunn Kelly Dunn Peter Reginald Durose Samantha Dybac Bruce Leslie Dyball Krystal Dykes Jim Dymock Raymond Francis Earl Aaron Eastgate Susan Fastman Greg Eastwood Lisa Suzanne Edmunds Joanne M. Edwards Fotes Efthimiadis Ross Eichorn Peter Hayward Eichorn Hazem El Masri

Cheiban Elaro

Joe Elaro

Anne Elaro

Charbel Elaro

Ahmed El-asmar Jade El-Choueifati Anthony Elias Les Flias Lillian Elias Jackie Elias Sue Elias George Elias Marsha El-Khoury Joseph Ellaban Stephen Henry Ellis Mustafa Elsadil David M Evans Noel Thomas Evans Isuf Exhaj George Fahd John Fahey Mohamad Fajajo Ash Fakhoury Roger Falconer Joseph Farah Frank Farhart Joseph Farhat Joanne Farr Andrew Farrar Dean Feeney Roger Feletto Barry Roy Fennell Joseph Finianos Belinda Finn Rodney Finn Margaret Finos Frank William Fleming Rachel Flick Barbara Floresta Steven Folkes Peter Ford Kenneth Forti Peter James Foster Rodney Clay Foster Bervl Fraser John Leslie Fullarton Napoleon Paul Andrew Gahdmar Philin Gaias Cameron Gaias Andrew Garland Elizabeth Ann Garland, O.A.M Aldo Garofano Violet Gartner Vasileios Gartzonis Anthony Geaitani Anna Gelao Mario Genovese Fady Ghanem Ahmad Gharib Stephen John Ghidini Frank L. Ghidini Leo Giakas Abbie Giambuzzi Lisetta Giambuzzi George Giannakakis John Giannakis Caterina Giannetti Andrew Gifford Simon Gillies Craig Gilliver Barry James Gilmore Daniel T Glactrae Andreas Gloor **Edward Goulding** Graeme Gourlay Sandy Green Frank Green Kayee Griffin Tony Grimaldi Jennifer Maureen Grime Gehad Gunaidi John E. Gwynne Kelvin Haak James Habib Leon Hadchiti Allan John Haddad Vincent Paul Haddad Kahtan Haddara Robert Hagan Marcel Halabi Terry Hall Daryl John Halligan

Mohammad Hammouda Mohamed Hammouda

John Edward Hamshere

John Francis Hanna

Colin Hanna

Arthur Hanna Sybil Hanna Peter John Hanna Andrew Hanna Lester Thomas Hanson Georgina Haralambous George Haralambous Mary Harb George Harb Roger Arthur Harborne Catherine Harborne Stewart Harkins Steven Harkins Stephanie Hassarati John Hatzistergos Ronald J. Haydon Hugh Hazard Ronald Sydenham Hearn Suman Hedge John Michael Hegarty Louis Hendricks Seamus Hili Keith Hill Joe Hills William George Hilzinger Trent Hodkinson Jennifer Ann Hofmeier Terrence Peter Hogan Mark Hogan Robert Ross Hoile Steven Holgate Margaret Hollands Matthew Hollands Brian Holmes Eric Charles Horne Brian Horne Kenneth Francis Hottes Neil Howson Maureen E. Huckstadt Shirley Anne Hudson David Hudson Colin Hugo Jon Hunt David Husoy Victor James Hutchinson Luke Hutchinson Anthony James Hyland John Ibrahim Robert Ibrahim Tony Ibrahim Steve Imbruglia 7ac Indari Denise Isaac Angus Jabour Shaun Jackson Joshua Jackson Dane Jama Bruce James Donald James Jamieson Wesley Jammo Henry Joseph Janowski Glenn William Jeffcoat Alfred John Jennings Victor James Jeries .lim .loannou Leslie Johns Vaughan Johnson John Jones Tony Joukhador Ayssor Joukhador Michael Joukhador Christine Joukhador George Peter Kafataris Robert Kairouz Paul Kakasiouris Nick Kalaitzakis .lim Kalehahtasios John Kalianiotis Starvos Kaltsos Patrick Kane Jason Kara Chris Karabetsos Theo Karabetsos Theodoros Karabetsos Joseph Karam John Karanikolas Sam Kasiano Nicholas Kasmas John Katelanis Tom Katsimardos Costa Katsis John Kazzi John Douglas Kearns Joseph Donald Kelly Dave Kelly Victor Fraser Kerr Alex Khatis

John Khoury

Danny Khoury Charbel Khoury Con Kinnas David Klemmer Ross G Kline Jenna Knight Pamela Knight Robert Knox George Christopher Kondis Con Koromilas William Kostakidis Perry Kotsomitis Taso Kotsomitis Nick Kottaras Theo Koumarelas Leo Kourgialis Hristos Kourounakis Jim Koutsouklakis Jim Dimce Kuzmanovski Tim Lafai Nicholas Lahood John Lahoud Helen Laird George Laliotis Terry Lamb Thomas Lamont Peter Henry Lander Stephanie Lander Paul Langmack Mary Langousk Malcolm Larsen Kerri Laughton Maurice Walter Layton Chris Maxwell Lee Anne Katherine Lee Thomas Lee Christina Lee Ian Lees Jason Lees Warren Geoffrey Lees Barry Lehmann Steve Lembidakis Harry Lembidakis Anthony Lemura Mark Lesic Brent Letord Ebony Letord Patrick Leuno Gregg Levett Geoffrey Lewis Carolyn Lewis Howard Lewis Ethel Lewis Mark Steven Lewis John Charles Lindsay Brian George Lindsay Joseph Lipari Mark Lipponen Michael Livingstone Nicholas Llewelyn Lloyd Glenn Long Maree Longden-Gee William Lor Keith James Lotty David Francis Lotty Robert Ernest Lotty Marjorie Lotty Nicole Lotz Michael Lotz Toby Lysaught Allan Reginald Lythall Darren MacGillicuddy John Mackay Fraser Maclennan-Pike Judith Macri James Maganakis Peter Magnussen Garry Peter Maher Rocky Mammone Bruno Manganaro Col Manners Nicholas Manousis Harry Mansour Justin Mansour Tony Mansour Emanuel Marakas Stephan Marianne George Mariglis Elizabeth Marin Vicki Markna Brad S. Marks David Marland Richard Edmund Marlow Martin Maroon
Paul Maroun Graham Scott Martin Allan John Martin Celeste Marzin Ibrahim Massri George Mathioydakis Laurie McCormack Rory Devlin McCrudden Michael McCrudder Steve McCullagh Kevin McDermot Ken McDonald

Mellisa Anne McFarland

Sean McGlynn Clifford Ian McGrath Bill Parasiris

Gavin Parker John Joseph Passaretti

Martin Ronald McGrath Gary John McIntyre David John McIntyre Monica McKenzie David Bruce McLean Leo McLeay Ronald John McLeod Peter Chanel McMahon Sarah McMahon Judith McMahon Stephen P. McMahon Brian McNally Gordon Anthont McPherson Chyrel McQuade Rebecca Medcalf Dirk Melton Sharbel Merhi Shane Merry Stephen Merry Jordan Merry Rodney James Messner Lori Messori Michael Mezrani Frank Micali Joseph Michael Christopher Michael George Michalopoulos Anthony J. Milham Roger Miller Michael Mir Samuel Mir Geoffrey Mockett John Mockett James Montague Kevin Moore Noel Morgan Josh Morris Steve Mortimer Peter Mortimer Stephen Mortimer Andrew Mortime Bassam Moses Natalie Moses Neil Moshi Kevin Moss Habeeb Moufferrige Vanessa Moujalli Esame Moussa Adam Moustakas Mark Moutou Joseph Mouwad Brian Joseph Mulvihill Michael Mulvihill Lindsay Murphy Cyril Henry Murray Edward Nader Barry Nakhoul Sargon Nano Elizabeta Nano Danny Nano Ross Napier Peter P Nası Milad Nasr Rob Nassis Noel Nell Barry Clyde Nelson Beverly Dawn Nelson Scott Nelson Laurie Newham Alby Newman Michael Bruce Newson Mitch Newton Peter Niblock George Michael Nicey Brian George Nicey Roger Nicey Kevin Richard Nicev Aki Nicolinas William Noonan Alan Nowfal Jaime Nunez Barry John O'Brien Joseph O'Brien Andrew D. O'Brien David Ochoa Hilary Daniel O'Connell Michael O'Donnell Kenneth Ross O'Farrell Ann O'Farrell Kyley Olzard Vicki O'Mullane Matthew O'Neill Tony O'Neill Arna Orr Wayne Oxford Phillip Panarello William Paneras Harry Papadopoulos Anthony Papas Ekaterini Papas Andrew Papas Arsenios Papoulias

Andy Patmore Mihali R. Patsias Luke Patten Michael Vincent Patulny Con Paylakis Corey Payne Shaun Pearson Stephen Pearson Oliver David Pearson John Pearson Nicole Pearson David Pedras Colin Peet Robert Pellegriti Phillip Pellizzeri Janette Penman George Peponis Dale Peponis Christopher Peponis Sam Perrett Adam Perry Joanna Peta James Anthony Peters James Peters Douglas J. Pettiford David Petts Barry Phillis Stephen Philpot Maniinder Phull Tim Pickup Robert Picone Paul Pike Stephen Pike Ruben Pintos George Plakidis **Emmanuel Plomaritis** Robyn Plowright Craig Polla-Mounter Arthur Poulios Frank Poulos Nicholas William Poulos Kerril Powell Steven John Price Frank Pritchard Helen Prodromou Brian William Proops Russell Proudfoot Nick Psomadelis John Matthew Puckeridge Michael John Puckeridge Russell George Puckeridge Bradley Puckeridge David Noel Quinnel Christopher Quinnell Julio Rachich Kenneth Edward Radford James Rahme Michael Bantis Wolfgang Rater Greg Raue Kieran Rawnsley Michael Reaiche Steve Reardon David Reberger Scott Redford Hakija Redzovic Sead Redzovic Adrian Redzovic-Exhaj Steve Reid Robert Relf Josh Reynolds Christopher John Reynolds Bernard John Rigby Tony Rizk Arthur Neville Rizk Anthony Rizk Robert Rizk James Roach Lindsay Roach William John Robards Geoff Robinson Michael Rodrigues Steven Rodriguez Dervis Rodriguez Lindsay James Rogers George Roins Leslie Thomas Rolls Marie Gladys Ross Angie Rossi Arthur Rotziokos Peter Roumie Kenneth Graham Rowan Michael Rowe Mavis Rowe Colin Rowe Brett Rowe Ron Ryan Kevin Ryan Andrew Ryan James Saad Ahmad Sabra Sam John Safi

Paul James Said

Christopher Salisbury

Robert Trevan

Daniel Salim

Saide Salim

Vincent Samuel Anthony Samuel Grea Sankey Jim Sarantinos Joe Sartor Mario Sassine Perry Savidis James Savidis Perry Savidis Lynne Schuties Dymon Scoullis George Scoullis Doreen Scroggy Michael Secomb Scott Seward Robynne Seward Patrick Sharkey Geoff Sharne Annette Sharpe Bill Shinas Matthew Shorrock Jim Sideras Laz Simeonidis Robert John Simpson John Patrick Simpson Barry Sioufi Michael Sleba Stephen Mark Small Anthony Richard Smart Kevin G. Smee Joshua Smith Trent Frederick Smith David Grant Smith Graeme Douglas Smith Robert Snoch Larry George Sondergard Jessica Sos Chanelle Sos Vivian Sos Sandor Sos Tim Southern Nicholas Sozou Chris Sozou Christopher Sozou Peter Spanos David Spaul Peter John Speirs Stephen Speirs Raymond Spiteri Martin Spiteri George Stamatakos Stanley Stanton Mary Stanton Anthony Stanton Elizabeth Stanton Ryan Stanton Melanie Stanton Andrew Stavropoulos George Steliara Sandy Steuerwald Gavin Stevenson John Stewart Michael Stierli Klaus Dieter Stoecker Robert John Stone lan Stromborg Stewart Swales Jake Swarts Gregory John Swiderski Stefan Szylo Darryle Taber **Emile Tahet** Yasmin Tabet Scott Tallon Lahoud Louie Taouk Elias Tarchichi Ray Tayler Richard Taylor Craig Taylor Bernard Temple Edward John Thick Norm Thomas Joseph Thomas Tracey Thomas Raymond Stanley Thompson Alan Thompson Dean Anthony Tiller Dallas William Tiller Jeanette Timsans John Timsans Kirsty Timsans John Edward Tindale Debra Joy Tinker Brian Tolhurst Lynne Tolhurst Aiden Tolman Beverly Tomkins Sal Torrisi Tony Touma Trevor Charles Townsend Danny Traboulsieh Matthew John Travis

Frank Tripodina Amelia Tripodina Mario Tritsiniotis Frank Trostel Willy Trostel Erik Trostel Gareth James Trov Terrence Trujillo Michael Tsiattalos Klery Tsiattalos Con Tsiorvas Andrew Tsiorvas Chris Tsioulos Chris Tsitos Peter Turner Adrian Turner Maria Tzavaras John Tzavaras Spiros Tzavellas George Steven Valiotis Robert Francis Valk Jamie Valk Pasquale Vartuli Kate Vartuli Leo Vellis John Vellis Anna Vergos Leslie Raymond Vincent Alan Vincin Peter Vlachokiriakos Nick Vlahos Raymond Herbert Voget Michael Volikas Robert Vragovski Andre - Carl Wagner Peter Wagstaff Greg Wakeford Fred Colin Walker Peter Walker Cheryle Walker Clint Walker Judith Anne Walker Phillip Richard Walsh Stephen Want Aaron Warburton Barry Ward Barry Kenneth Ward Jill Marie Ward Ian Watmough Peter Watsford Sherridan Phyllis Watts Brenton Charles Mervyn Watts Trevor John Watts Mary Wayumba Charles Peter Wesley Matthew Whale Frederick Wheatley Lloyd Wesley White Kasey Lee White Cecil Ralph Whiteman Peter Whitney James Whitney Nal Wijesekera Matthew Richard Wilcox Kevin Wilcox Nathan Wilcox Winifred Irene Wilcox Peter John Williams John Charles Williams Jason Williams Troy Williams Tony Williams Peter Robert Williamson Michael Wilson Peter Winchester Shane Wisniewski James Arthur Woods Timothy Worton Donald William Wray Grant Wright Robert Ernest Wyatt Shane Michael Wyatt Joseph Yamine Russell Anthony Yates David Yazbeck Mico Yeh Michael Youssef Angelo Zafiris John Zafiris Badoui Sarkis Zalloua Ryan Zambesi Ren Zammit Jerry Zarb Carlos Zeidan Christopher Frank Zeiz Joseph Paul Zerafa John Zervos Colin Zibara Richard Zogbee Mazin Zoualfakar Allan Zreik Sean Zreik Garth Zreik









